

# THE ICSID CASELOAD — STATISTICS

**ISSUE 2022-2** 

#### The ICSID Caseload - Statistics

(Issue 2022-2)

This issue of the *ICSID Caseload – Statistics* updates the profile of the ICSID caseload, historically and for the Fiscal Year 2022 (FY2022). It is based on cases registered or administered by ICSID as of June 30, 2022.

This report illustrates: the number of cases registered under the ICSID Convention and Additional Facility Rules; the number of cases administered by ICSID; the basis of consent invoked for ICSID jurisdiction; the geographic distribution of ICSID cases by the State party to the dispute; and the economic sectors involved in ICSID disputes. It also contains data on outcomes in ICSID arbitration and conciliation proceedings, including further information on disputes decided by arbitral tribunals, data on discontinued ICSID arbitration proceedings, and outcomes to date in annulment proceedings under the ICSID Convention. The nationalities, geographic origins and gender of arbitrators, conciliators and *ad hoc* committee members appointed in ICSID cases are also featured.

The Secretariat will continue to publish the *ICSID Caseload – Statistics* on a bi-annual basis and welcomes any comments or suggestions by email at <a href="mailto:ICSIDsecretariat@worldbank.org">ICSIDsecretariat@worldbank.org</a>.

The content of this publication may be reproduced for educational use only with copyright acknowledgement to the International Centre for Settlement of Investment Disputes.



The classification of the geographic regions is based on the World Bank's regional system, available at <a href="https://www.worldbank.org/en/where-we-work">https://www.worldbank.org/en/where-we-work</a>, and also includes World Bank donor countries.

<sup>&</sup>lt;sup>2</sup> The economic sector classification is based on the World Bank's sector codes, available at <a href="https://projects.worldbank.org/en/projects-operations/project-sector">https://projects.worldbank.org/en/projects-operations/projects-sector</a>.

### Table of Contents

### PART I ALL CASES REGISTERED AND ADMINISTERED BY ICSID

| 1. | Map of the Contracting States and Other Signatories of the ICSID Convention as of June 30, 2022 |   |    |
|----|---|---|----|
| 2. | Cases Registered by ICSID under the ICSID Convention and Additional Facility Rules              |   |    |
|    | Chart 1: T  | otal Number of ICSID Cases Registered, by Calendar Year   | 7  |
|    | Chart 2: N  | Number of ICSID Cases Registered, by Calendar Year  | 8  |
|    | Chart 3: T  | ype of ICSID Cases Registered   | ç  |
| 3. | Cases Admir<br>Rules and Of   | nistered by the ICSID Secretariat under the ICSID Convention, the Additional Facility ther Rules                                      | ç  |
|    | Chart 4:  | Number of Non-ICSID Cases Administered by the ICSID Secretariat over the Past Ten Fiscal Years  | 10 |
|    | Chart 5:  | Total Cases Administered by the ICSID Secretariat, under ICSID and Non-ICSID Rules  | 10 |
| 4. | Basis of Con  | sent Invoked to Establish ICSID Jurisdiction in Registered ICSID Cases  | 11 |
|    | Chart 6:  | Basis of Consent Invoked to Establish ICSID Jurisdiction in Cases Registered under the ICSID Convention and Additional Facility Rules | 11 |
| 5. | Geographic  | Distribution of All ICSID Cases, by State Party Involved  | 12 |
|    | Chart 7:  | Geographic Distribution of All Cases Registered under the ICSID Convention and Additional Facility Rules, by State Party Involved     | 12 |
| 6. | Distribution  | of All ICSID Cases by Economic Sector   | 12 |
|    | Chart 8:  | Distribution of All Cases Registered under the ICSID Convention and Additional Facility Rules, by Economic Sector                     | 12 |
| 7. | ICSID Arbitra   | ation Proceedings – Outcomes  | 13 |
|    | Chart 9:  | Arbitration Proceedings under the ICSID Convention and Additional Facility Rules – Outcomes   | 13 |
|    | Chart 9a  | : Arbitration Proceedings under the ICSID Convention and Additional Facility Rules – Tribunal Rulings, Settlement & Discontinuances   | 13 |
|    | Chart 9b:   | Disputes Decided by Arbitral Tribunals under the ICSID Convention and Additional Facility Rules – Findings                            | 14 |
|    | Chart 9c:   | Disputes Settled or Proceedings Otherwise Discontinued under the ICSID Convention and Additional Facility Rules – Basis               | 14 |

| 8. | ICSID Conci  | liation Proceedings – Outcomes  | 15 |
|----|--------------|---|----|
|    | Chart 10     | : Conciliation Proceedings under the ICSID Convention and Additional Facility Rules – Outcomes  | 15 |
|    | Chart 11     | : Conciliation Proceedings under the ICSID Convention and Additional Facility Rules – Commission Reports  | 15 |
| 9. | Annulment F  | Proceedings under the ICSID Convention – Outcomes   | 16 |
|    | Chart 12:    | Awards Rendered and Outcomes in Annulment Proceedings under the ICSID Convention, by Decade   | 16 |
| 10 | Arbitrators, | Conciliators and ad hoc Committee Members Appointed in ICSID Cases  | 17 |
|    | Chart 13:    | Arbitrators, Conciliators and <i>ad hoc</i> Committee Members Appointed in Cases Registered under the ICSID Convention and Additional Facility Rules – Distribution of Appointments by Geographic Region  | 17 |
|    | Chart 14:    | Arbitrators, Conciliators and <i>ad hoc</i> Committee Members Appointed in Cases Registered under the ICSID Convention and Additional Facility Rules – Distribution of Appointments by ICSID and by the Parties (or Party-appointed Arbitrators or Conciliators) by Geographic Region | 17 |
|    | Chart 15:    | State of Nationality of Arbitrators, Conciliators and <i>ad hoc</i> Committee Members Appointed in Cases Registered under the ICSID Convention and Additional Facility Rules  | 18 |
|    | Chart 16:    | Arbitrators, Conciliators and <i>ad hoc</i> Committee Members Appointed in Cases Registered under the ICSID Convention and Additional Facility Rules – Distribution of Appointments by Gender   | 20 |
|    | Chart 17:    | Arbitrators, Conciliators and <i>ad hoc</i> Committee Members Appointed in Cases Registered under the ICSID Convention and Additional Facility Rules – Distribution of Appointments by ICSID and by the Parties (or Party-appointed Arbitrators or Conciliators), by Gender           | 20 |
|    |              | PART II<br>CASES REGISTERED AND ADMINISTERED BY ICSID IN FY2022   |    |
| 1. | New Cases I  | Registered by ICSID in FY2022   | 22 |
|    | Chart 1:     | Number of New Cases Registered under the ICSID Convention and Additional Facility Rules in FY2022   | 22 |
| 2. | Non-ICSID C  | ases Administered by the ICSID Secretariat in FY2022  | 22 |
|    | Chart 2:     | Number of Non-ICSID Cases Administered by the ICSID Secretariat in FY2022   | 22 |
| 3. | Basis of Cor | nsent Invoked to Establish ICSID Jurisdiction in New Cases Registered in FY2022   | 23 |
|    | Chart 3:     | Basis of Consent Invoked to Establish ICSID Jurisdiction in New Cases Registered in FY2022 under the ICSID Convention and Additional Facility Rules   | 23 |
| 4. | Geographic   | Distribution of New ICSID Cases Registered in FY2022, by State Party Involved   | 24 |
|    | Chart 4:     | Geographic Distribution of New Cases Registered in FY2022 under the ICSID Convention and Additional Facility Rules, by State Party Involved   | 24 |
|    | Chart 5:     | Geographic Distribution of New Cases Registered in FY2022 under the ICSID Convention  | 2/ |

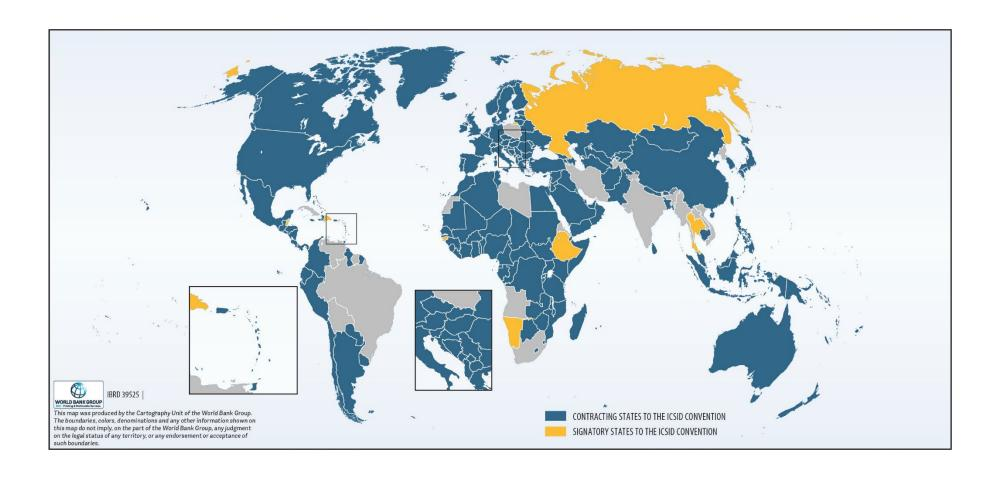


| 5. | Distribution   | of New ICSID Cases Registered in FY2022, by Economic Sector   | 25 |
|----|----------------|---|----|
|    | Chart 6:       | Distribution of New Cases Registered in FY2022 under the ICSID Convention and Additional Facility Rules, by Economic Sector   | 25 |
| 6. | ICSID Arbitra  | ation Proceedings Concluded in FY2022 – Outcomes  | 26 |
|    | Chart 7:       | Arbitration Proceedings under the ICSID Convention and Additional Facility Rules concluded in FY2022 – Outcomes   | 26 |
|    | Chart 7a:      | Disputes Decided by Arbitral Tribunals under the ICSID Convention and Additional Facility Rules in FY2022 – Tribunal Rulings, Settlement & Discontinuances  | 26 |
|    | Chart 7b:      | Disputes Decided by Arbitral Tribunals under the ICSID Convention and Additional Facility Rules in FY2022 – Findings  | 27 |
|    | Chart 7c:      | Disputes Settled or Proceedings Otherwise Discontinued under the ICSID Convention and Additional Facility Rules in FY2022 – Basis   | 27 |
| 7. | Arbitrators, 0 | Conciliators and ad hoc Committee Members Appointed in ICSID Cases in FY2022  | 28 |
|    | Chart 8:       | Arbitrators, Conciliators and <i>ad hoc</i> Committee Members Appointed in FY2022 in Cases Registered under the ICSID Convention and Additional Facility Rules – Distribution of Appointments by Geographic Region  | 28 |
|    | Chart 9:       | Arbitrators, Conciliators and <i>ad hoc</i> Committee Members Appointed in FY2022 in Cases Registered under the ICSID Convention and Additional Facility Rules – Distribution of Appointments by ICSID and by the Parties (or Party-appointed Arbitrators or Conciliators) by Geographic Region | 28 |
|    | Chart 10:      | State of Nationality of Arbitrators, Conciliators and <i>ad hoc</i> Committee Members Appointed in FY2022 in Cases Registered under the ICSID Convention and Additional Facility Rules  | 29 |
|    | Chart 11:      | Arbitrators, Conciliators and <i>ad hoc</i> Committee Members Appointed in Cases Registered under the ICSID Convention and Additional Facility Rules in FY2022 – Distribution of Appointments by Gender   | 30 |
|    | Chart 12:      | Arbitrators, Conciliators and <i>ad hoc</i> Committee Members Appointed in Cases Registered under the ICSID Convention and Additional Facility Rules in FY2022 – Distribution of Appointments by ICSID and by the Parties (or Party-appointed Arbitrators or Conciliators), by Gender           | 30 |



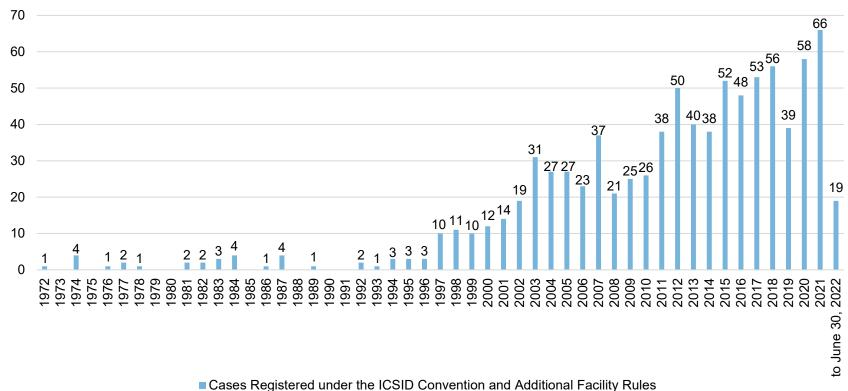
# PART I ALL CASES REGISTERED AND ADMINISTERED BY ICSID

1. Map of the Contracting States and Other Signatories of the ICSID Convention as of June 30, 2022



#### 2. Cases Registered by ICSID under the ICSID Convention and Additional Facility Rules

Chart 1: Total Number of ICSID Cases Registered, by Calendar Year



Cases registered under the 10510 Convention and Additional Lacility relies

As of June 30, 2022, ICSID had registered 888 cases under the ICSID Convention and Additional Facility Rules.



Chart 2: Number of ICSID Cases Registered, by Calendar Year

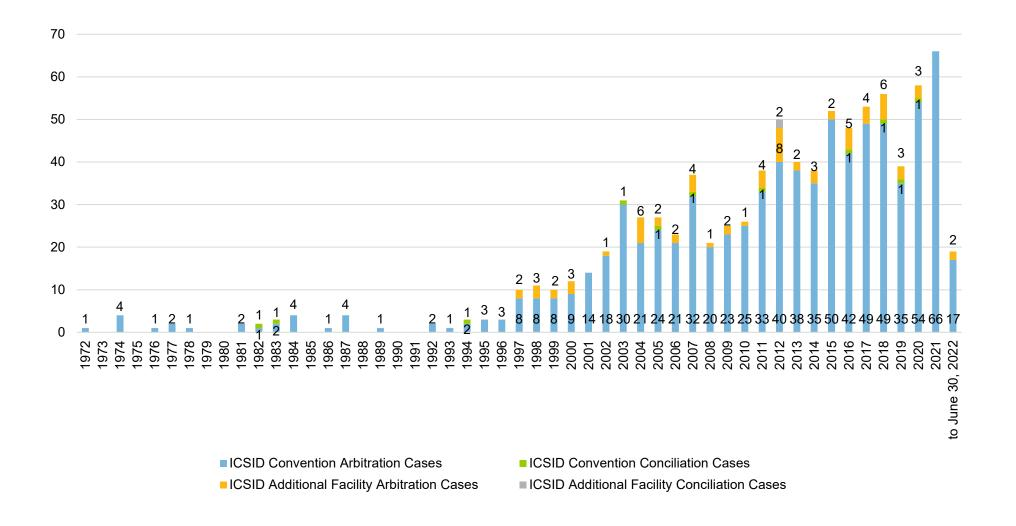
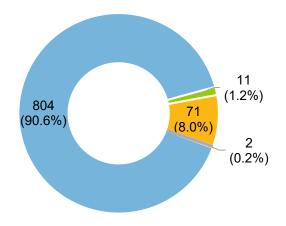


Chart 3: Type of ICSID Cases Registered



- ICSID Convention Arbitration Cases
- ICSID Convention Conciliation Cases
- ICSID Additional Facility Arbitration Cases
- ICSID Additional Facility Conciliation Cases

## 3. Cases Administered by the ICSID Secretariat under the ICSID Convention, the Additional Facility Rules and Other Rules

The ICSID Secretariat offers administrative support and facilities in State-State and investor-State proceedings conducted under non-ICSID rules. Among the State-State cases administered by ICSID are the *Southern Bluefin Tuna* case (Australia and New Zealand v. Japan), an expert determination proceeding under the Indus Waters Treaty of 1960, and an arbitration under the Softwood Lumber Agreement of 2006 (United States v. Canada).

The Centre also frequently provides administrative assistance to investor-State arbitrations under the UNCITRAL Arbitration Rules, free trade agreements and other *ad hoc* dispute settlement provisions. The Centre's services in these proceedings range from support with the organization of hearings to comprehensive administrative services comparable to those provided in ICSID cases. The Secretariat also acts as appointing authority, and decides proposals for disqualification of arbitrators, upon request. In addition to administering UNCITRAL arbitrations, ICSID has also assisted with the organization of hearings in arbitration proceedings conducted under the auspices of the ICC, LCIA, PCA, SCC, and other institutions.

For further information, please visit the Centre's <u>website</u> or contact the <u>Secretariat</u>.



**Chart 4:** Number of Non-ICSID Cases Administered by the ICSID Secretariat over the Past Ten Fiscal Years

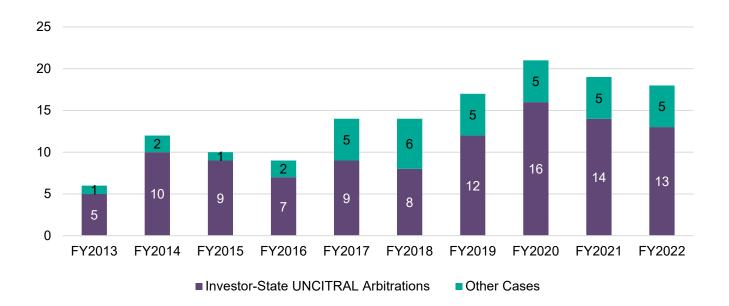
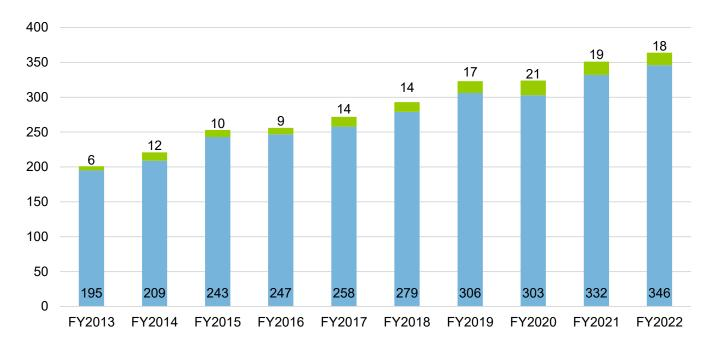


Chart 5: Total Cases Administered by the ICSID Secretariat, under ICSID and Non-ICSID Rules

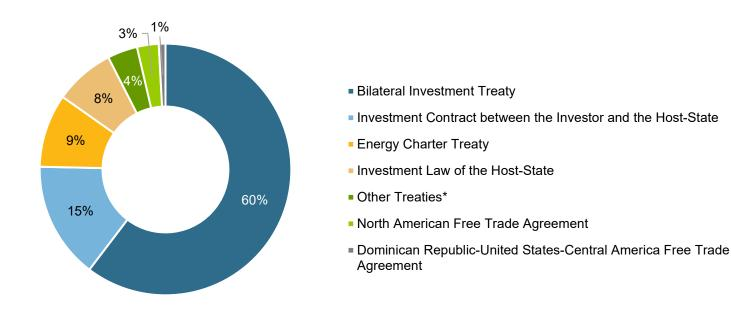


Non-ICSID Cases Administered by the Secretariat (Investor-State UNCITRAL arbitrations and other cases)
 ICSID Cases Administered by the Secretariat



#### 4. Basis of Consent Invoked to Establish ICSID Jurisdiction in Registered ICSID Cases

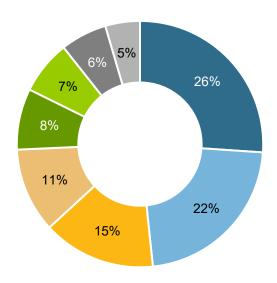
**Chart 6**: Basis of Consent Invoked to Establish ICSID Jurisdiction in Cases Registered under the ICSID Convention and Additional Facility Rules



<sup>\*</sup> This category includes the Agreement on Promotion and Reciprocal Protection of Investments in the Member States of the Eurasian Economic Community; the Agreement on Promotion, Protection and Guarantee of Investments among Member States of the Organisation of the Islamic Conference; the ASEAN Agreement for the Promotion and Protection of Investments; the ASEAN-China Investment Agreement; the Canada-Colombia Free Trade Agreement; the Canada-Peru Free Trade Agreement; the Central America-Panama Free Trade Agreement; the Chile-Colombia Free Trade Agreement; the Colombia-Mexico Free Trade Agreement; the Establishment and Consular Convention between Switzerland and Italy; the Oman-U.S. Free Trade Agreement; the Peru-Singapore Free Trade Agreement; the Treaty on the Eurasian Economic Union; the U.S.-Colombia Trade Promotion Agreement; the U.S.-Mexico-Canada Agreement; the U.S.-Morocco Free Trade Agreement; the U.S.-Peru Trade Promotion Agreement.

#### 5. Geographic Distribution of All ICSID Cases, by State Party Involved

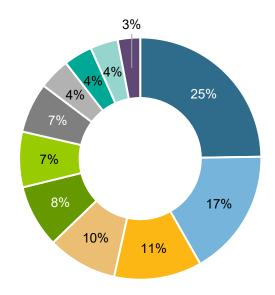
**Chart 7**: Geographic Distribution of All Cases Registered under the ICSID Convention and Additional Facility Rules, by State Party Involved



- Eastern Europe & Central Asia
- South America
- Sub-Saharan Africa
- Middle East & North Africa
- Western Europe
- South & East Asia & the Pacific
- Central America & the Caribbean
- North America (Canada, Mexico & U.S.)

#### 6. Distribution of All ICSID Cases by Economic Sector

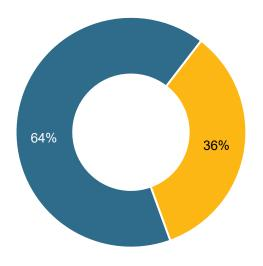
**Chart 8**: Distribution of All Cases Registered under the ICSID Convention and Additional Facility Rules, by Economic Sector



- Oil, Gas & Mining
- Electric Power & Other Energy
- Other Industry
- Construction
- Transportation
- Finance
- Information & Communication
- Water, Sanitation & Flood Protection
- Agriculture, Fishing & Forestry
- Tourism
- Services & Trade

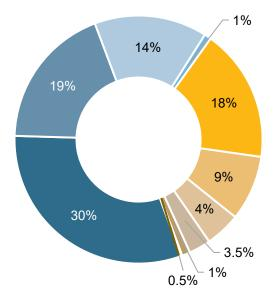
#### 7. ICSID Arbitration Proceedings - Outcomes

Chart 9: Arbitration Proceedings under the ICSID Convention and Additional Facility Rules - Outcomes



- Dispute decided by Tribunal (see charts 9a and 9b)
- Dispute settled or proceeding otherwise discontinued (see charts 9a and 9c)

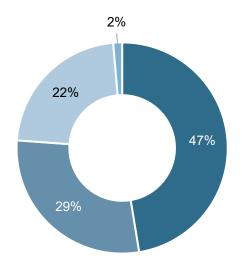
**Chart 9a**: Arbitration Proceedings under the ICSID Convention and Additional Facility Rules – Tribunal Rulings, Settlement & Discontinuances



- Award upholding claims in part or in full
- Award dismissing all claims
- Award declining jurisdiction
- Award deciding that the claims are manifestly without legal merit
- Proceeding discontinued at the request of both parties
- Proceeding discontinued at the request of one party
- Settlement agreement embodied in an award at parties' request
- Proceeding discontinued for lack of payment of the required advances
- Proceeding discontinued for failure of parties to act
- Proceeding discontinued at the Initiative of the Tribunal

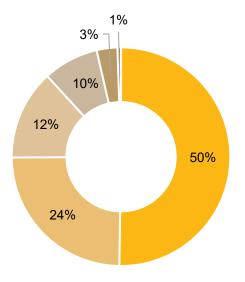
**Chart 9b**: Disputes Decided by Arbitral Tribunals under the ICSID Convention and Additional Facility Rules

— Findings



- Award upholding claims in part or in full
- Award dismissing all claims
- Award declining jurisdiction
- Award deciding that the claims are manifestly without legal merit

**Chart 9c**: Disputes Settled or Proceedings Otherwise Discontinued under the ICSID Convention and Additional Facility Rules – Basis



- Proceeding discontinued at the request of both parties [1]
- Proceeding discontinued at the request of one party [2]
- Settlement agreement embodied in an award at parties' request [3]
- Proceeding discontinued for lack of payment of the required advances [4]
- Proceeding discontinued for failure of parties to act [5]
- Proceeding discontinued at the Initiative of the Tribunal [6]

<sup>[6]</sup> In accordance with Article 44 of the ICSID Convention.



<sup>[1]</sup> ICSID Arbitration Rule 43(1) and Arbitration (Additional Facility) Rule 49(1).

<sup>[2]</sup> ICSID Arbitration Rule 44 and Arbitration (Additional Facility) Rule 50.

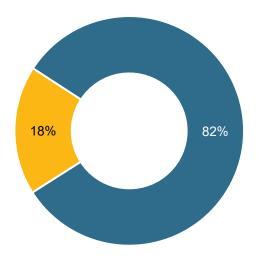
<sup>[3]</sup> ICSID Arbitration Rule 43(2) and Arbitration (Additional Facility) Rule 49(2).

<sup>[4]</sup> ICSID Administrative & Financial Regulation 14(3)(d).

<sup>[5]</sup> ICSID Arbitration Rule 45 and Arbitration (Additional Facility) Rule 51.

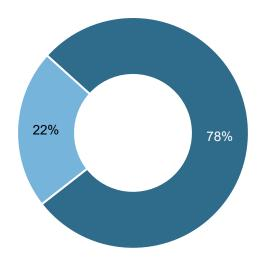
#### 8. ICSID Conciliation Proceedings - Outcomes

Chart 10: Conciliation Proceedings under the ICSID Convention and Additional Facility Rules - Outcomes



- Conciliation Commission Report issued (see chart 11)
- Proceeding Discontinued

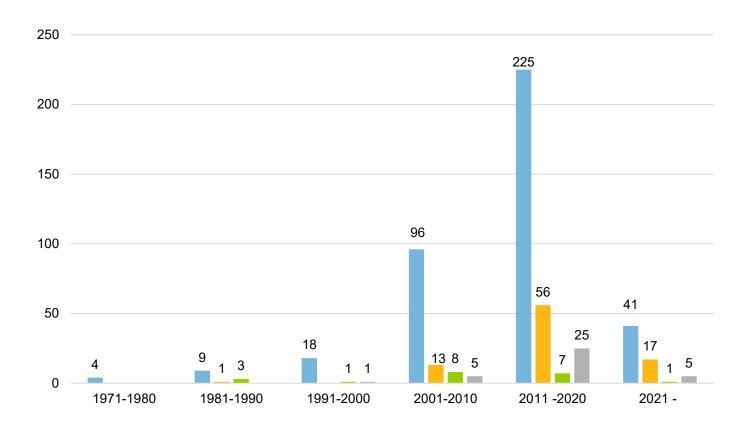
**Chart 11**: Conciliation Proceedings under the ICSID Convention and Additional Facility Rules – Commission Reports



- Report recording failure of the Parties to reach agreement
- Report recording agreement of the Parties

#### 9. Annulment Proceedings under the ICSID Convention - Outcomes

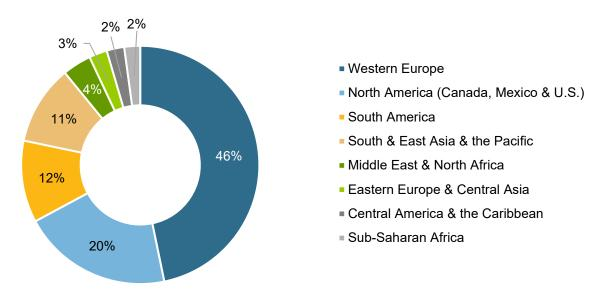
**Chart 12**: Awards Rendered and Outcomes in Annulment Proceedings under the ICSID Convention, by Decade



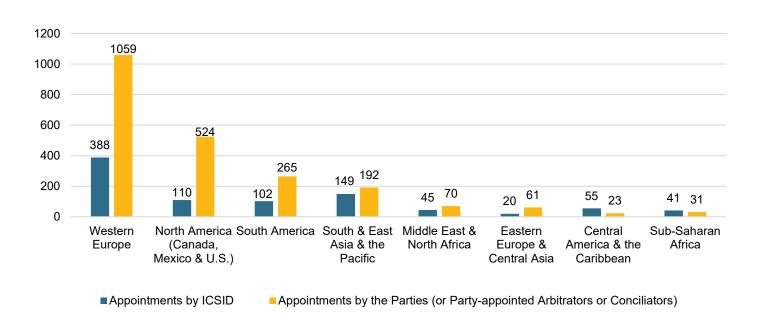
- Number of Convention awards rendered
- Number of decisions rejecting the application for annulment
- Number of decisions annulling the award in part or in full
- Number of annulment proceedings discontinued

#### 10. Arbitrators, Conciliators and ad hoc Committee Members Appointed in ICSID Cases

Chart 13: Arbitrators, Conciliators and ad hoc Committee Members Appointed in Cases Registered under the ICSID Convention and Additional Facility Rules – Distribution of Appointments by Geographic Region



**Chart 14**: Arbitrators, Conciliators and *ad hoc* Committee Members Appointed in Cases Registered under the ICSID Convention and Additional Facility Rules – Distribution of Appointments by ICSID and by the Parties (or Party-appointed Arbitrators or Conciliators) by Geographic Region





**Chart 15:** State of Nationality of Arbitrators, Conciliators and *ad hoc* Committee Members Appointed in Cases Registered under the ICSID Convention and Additional Facility Rules

| Nationality/ Nationalities     | As of<br>June 30,<br>2022 |
|--------------------------------|---------------------------|
| United States of America       | 302                       |
| France                         | 298                       |
| United Kingdom                 | 265                       |
| Canada                         | 165                       |
| Switzerland                    | 153                       |
| Spain                          | 144                       |
| Germany                        | 116                       |
| Australia                      | 114                       |
| Argentina                      | 94                        |
| Mexico                         | 86                        |
| Italy                          | 81                        |
| Belgium                        | 78                        |
| Chile                          | 71                        |
| Netherlands                    | 62                        |
| New Zealand                    | 59                        |
| Bulgaria                       | 54                        |
| Colombia                       | 54                        |
| Costa Rica                     | 40                        |
| Egypt, Arab Rep. of            | 40                        |
| Singapore                      | 39                        |
| Sweden                         | 34                        |
| Austria                        | 31                        |
| France / Sweden                | 31                        |
| United Kingdom / France        | 26                        |
| Canada / New Zealand           | 25                        |
| Argentina / Spain              | 23                        |
| Finland                        | 23                        |
| Brazil                         | 20                        |
| Pakistan                       | 19                        |
| Canada / United Kingdom        | 17                        |
| Guatemala                      | 17                        |
| Korea, Rep.of                  | 17                        |
| Switzerland / Brazil           | 17                        |
| China                          | 15                        |
| France / Switzerland           | 15                        |
| Iran, Islamic Rep. of / France | 15                        |

| Nationality/ Nationalities                   | As of<br>June 30,<br>2022 |
|--|---------------------------|
| Lebanon / France                             | 14                        |
| Slovak Republic                              | 14                        |
| Bangladesh                                   | 13                        |
| Ireland / Germany                            | 13                        |
| Malaysia                                     | 13                        |
| Morocco                                      | 13                        |
| Peru   | 13                        |
| Australia / Ireland                          | 12                        |
| Germany / Austria                            | 11                        |
| Greece                                       | 11                        |
| Nigeria                                      | 11                        |
| Philippines                                  | 11                        |
| Argentina / United States of America         | 10                        |
| United Kingdom / Nigeria                     | 10                        |
| United States of America / Switzerland       | 10                        |
| Uruguay                                      | 10                        |
| Colombia / France                            | 9                         |
| Denmark                                      | 9                         |
| Portugal                                     | 9                         |
| Venezuela                                    | 9                         |
| Bahamas                                      | 8                         |
| Somalia                                      | 8                         |
| United States of America /<br>United Kingdom | 8                         |
| Ecuador                                      | 7                         |
| Ireland / United States of America           | 7                         |
| Mexico / Germany                             | 7                         |
| Senegal                                      | 7                         |
| Thailand                                     | 7                         |
| United Kingdom / Italy                       | 7                         |
| United States of America / France            | 7                         |
| Canada / Lebanon                             | 6                         |
| India  | 6                         |
| New Zealand / United Kingdom                 | 6                         |
| Paraguay                                     | 6                         |
| Peru / Switzerland                           | 6                         |
| Switzerland / Ireland                        | 6                         |



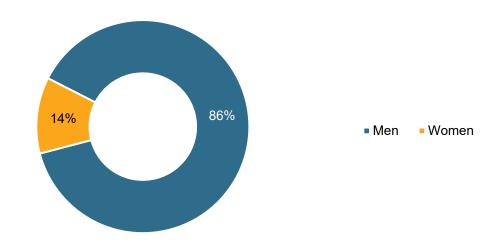
### 1966 - 2022 Statistics

| Nationality/ Nationalities          | As of<br>June 30,<br>2022 |
|-------------------------------------|---------------------------|
| Argentina / Portugal                | 5                         |
| Guyana                              | 5                         |
| Algeria                             | 4                         |
| Barbados                            | 4                         |
| Cyprus                              | 4                         |
| Iran, Islamic Rep. of               | 4                         |
| Lebanon / Chile                     | 4                         |
| Burundi                             | 3                         |
| Cameroon                            | 3                         |
| Canada / Italy                      | 3                         |
| Czech Republic                      | 3                         |
| Honduras                            | 3                         |
| Ireland                             | 3                         |
| Israel                              | 3                         |
| Jamaica                             | 3                         |
| Japan                               | 3                         |
| Jordan                              | 3                         |
| Serbia                              | 3                         |
| South Africa                        | 3                         |
| Togo                                | 3                         |
| Benin                               | 2                         |
| Botswana                            | 2                         |
| Chile / United States of America    | 2                         |
| France / Mauritius                  | 2                         |
| France / Mauritius / United Kingdom | 2                         |
| France / Syria                      | 2                         |
| Gabon                               | 2                         |
| Ghana                               | 2                         |
| Italy / Chile / El Salvador         | 2                         |
| Latvia                              | 2                         |
| Lebanon                             | 2                         |
| Madagascar                          | 2                         |
| Malawi                              | 2                         |
| Malta / South Africa                | 2                         |
| United Kingdom / Germany            | 2                         |
| United Kingdom / Pakistan           | 2                         |
| United States of America / Canada   | 2                         |

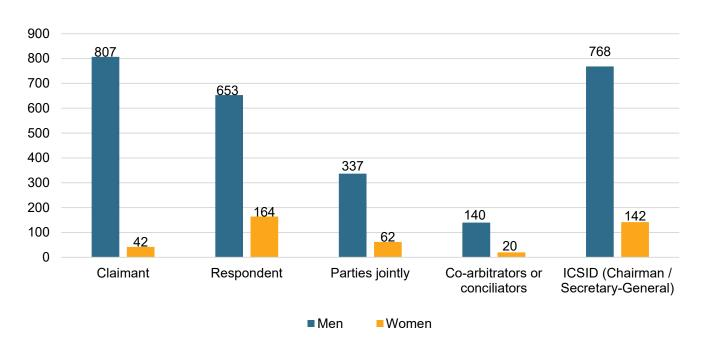
| Nationality/ Nationalities                | As of<br>June 30,<br>2022 |
|---|---------------------------|
| United States of America /<br>New Zealand | 2                         |
| Algerian / French                         | 1                         |
| Argentina / Brazil                        | 1                         |
| Australia / Germany                       | 1                         |
| Belgium / United Kingdom                  | 1                         |
| Belgium / United States of America        | 1                         |
| Cabo Verde                                | 1                         |
| Canada / Ecuador                          | 1                         |
| Canada / Switzerland                      | 1                         |
| Central African Republic                  | 1                         |
| Croatia                                   | 1                         |
| Czechoslovakia                            | 1                         |
| Dominica                                  | 1                         |
| Dominican Republic                        | 1                         |
| El Salvador                               | 1                         |
| France / Lebanon / Ecuador                | 1                         |
| France / New Zealand                      | 1                         |
| Israel / Switzerland                      | 1                         |
| Kenya                                     | 1                         |
| Luxembourg                                | 1                         |
| Mexico / United States of America         | 1                         |
| Norway                                    | 1                         |
| Pakistan / United States of America       | 1                         |
| Romania                                   | 1                         |
| Slovenia                                  | 1                         |
| Sri Lanka                                 | 1                         |
| Sudan                                     | 1                         |
| Türkiye                                   | 1                         |
| United Kingdom / Ghana                    | 1                         |
| United Kingdom / Iran, Islamic Rep. Of    | 1                         |
| United Kingdom / Spain                    | 1                         |
| United Kingdom / Uganda                   | 1                         |
| United States of America / Bulgaria       | 1                         |
| United States of America / Egypt          | 1                         |
| Uruguay / France                          | 1                         |
| Venezuela / Saint Kitts and Nevis         | 1                         |
| Zambia                                    | 1                         |



**Chart 16**: Arbitrators, Conciliators and *ad hoc* Committee Members Appointed in Cases Registered under the ICSID Convention and Additional Facility Rules – Distribution of Appointments by Gender



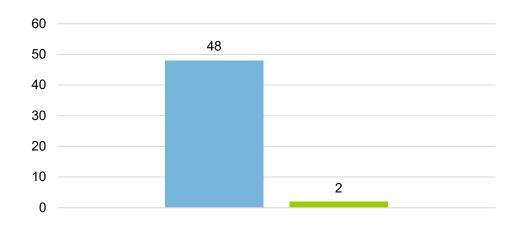
**Chart 17**: Arbitrators, Conciliators and *ad hoc* Committee Members Appointed in Cases Registered under the ICSID Convention and Additional Facility Rules – Distribution of Appointments by ICSID and by the Parties (or Party-appointed Arbitrators or Conciliators), by Gender



# PART II CASES REGISTERED AND ADMINISTERED BY ICSID IN FY2022

#### 1. New Cases Registered by ICSID in FY2022

Chart 1: Number of New Cases Registered under the ICSID Convention and Additional Facility Rules in FY2022

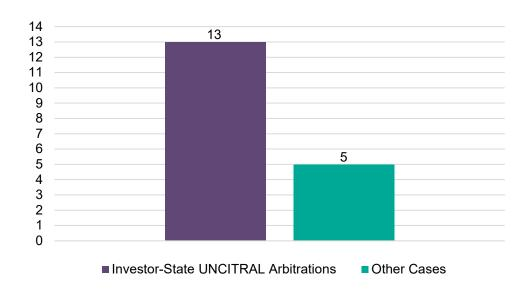


■ ICSID Convention Arbitration Cases

■ICSID Additional Facility Arbitration Cases

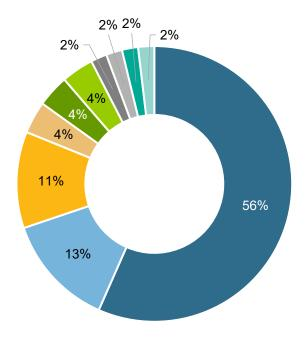
#### 2. Non-ICSID Cases Administered by the ICSID Secretariat in FY2022

Chart 2: Number of Non-ICSID Cases Administered by the ICSID Secretariat in FY2022



## 3. Basis of Consent Invoked to Establish ICSID Jurisdiction in New Cases Registered in FY2022

Chart 3: Basis of Consent Invoked to Establish ICSID Jurisdiction in New Cases Registered in FY2022 under the ICSID Convention

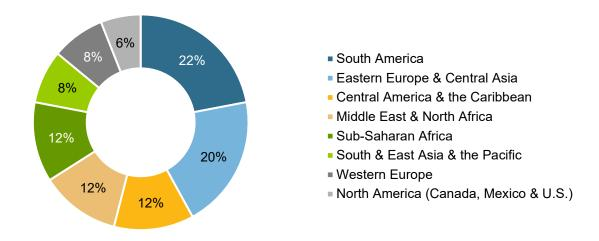


- Bilateral Investment Treaty
- Investment Contract between the Investor and the Host-State
- Energy Charter Treaty
- North American Free Trade Agreement
- United States-Mexico-Canada Agreement
- Investment Law of the Host-State
- Colombia El Salvador, Guatemala and Honduras Free Trade Agreement
- Dominican Republic-Central America Free Trade Agreement
- Central America-Panama Free Trade Agreement
- ASEAN-China Investment Agreement




#### 4. Geographic Distribution of New ICSID Cases Registered in FY2022, by State Party Involved

**Chart 4:** Geographic Distribution of New Cases Registered in FY2022 under the ICSID Convention, by State Party Involved

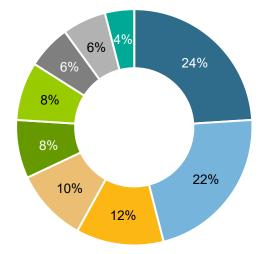


**Chart 5:** Geographic Distribution of New Cases Registered in FY2022 under the ICSID Convention, by State Party Involved – Further Details



#### 5. Distribution of New ICSID Cases Registered in FY2022, by Economic Sector

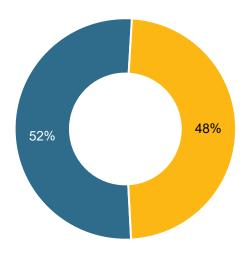
Chart 6: Distribution of New Cases Registered in FY2022 under the ICSID Convention, by Economic Sector



- Electric Power & Other Energy
- Oil, Gas & Mining
- Construction
- Information & Communication
- Other Industry
- Water, Sanitation & Flood Protection
- Finance
- Transportation
- Tourism

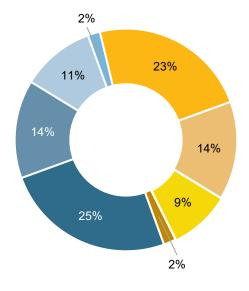
#### 6. ICSID Arbitration Proceedings Concluded in FY2022 - Outcomes

**Chart 7:** Arbitration Proceedings under the ICSID Convention and Additional Facility Rules concluded in FY2022 – Outcomes



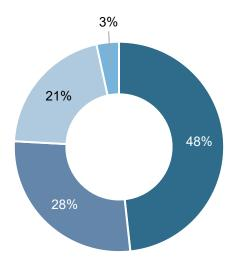
- Dispute decided by Tribunal (see charts 7a and 7b)
- Dispute settled or proceeding otherwise discontinued (see charts 7a and 7c)

**Chart 7a:** Disputes Decided by Arbitral Tribunals under the ICSID Convention and Additional Facility Rules in FY2022 – Tribunal Rulings, Settlement & Discontinuances



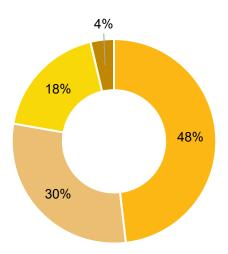
- · Award upholding claims in part or in full
- Award dismissing all claims
- Award declining jurisdiction
- Award deciding that the claims are manifestly without legal merit
- Proceeding discontinued at the request of both parties
- Proceeding discontinued at the request of one party
- Proceeding discontinued for lack of payment of the required advances
- Settlement agreement embodied in an award at parties' request

**Chart 7b:** Disputes Decided by Arbitral Tribunals under the ICSID Convention and Additional Facility Rules in FY2022 – Findings



- Award upholding claims in part or in full
- Award dismissing all claims
- Award declining jurisdiction
- Award deciding that the claims are manifestly without legal merit

**Chart 7c:** Disputes Settled or Proceedings Otherwise Discontinued under the ICSID Convention and Additional Facility Rules in FY2022 – Basis



- Proceeding discontinued at the request of both parties [1]
- Proceeding discontinued at the request of one party [2]
- Proceeding discontinued for lack of payment of the required advances [3]
- Settlement agreement embodied in an award at parties' request [4]

<sup>[1]</sup> ICSID Arbitration Rule 43(1). No case concluded on the basis of Arbitration (Additional Facility) Rule 49(1).

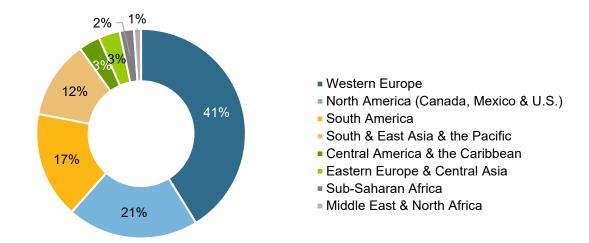
<sup>[2]</sup> ICSID Arbitration Rule 44 and Arbitration (Additional Facility) Rule 50.

<sup>[3]</sup> ICSID Administrative & Financial Regulation 14(3)(d).

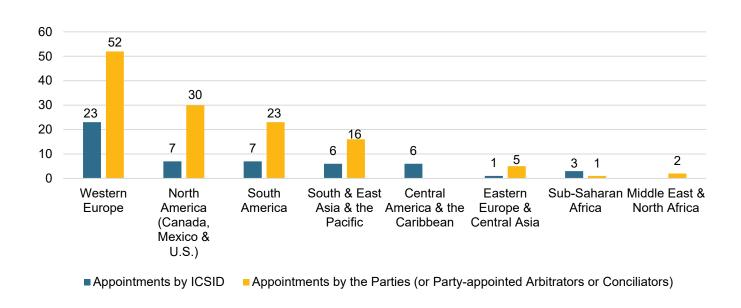
<sup>[4]</sup> ICSID Arbitration Rule 43(2). No case concluded on the basis of Arbitration (Additional Facility) Rule 49(2).

## 7. Arbitrators, Conciliators and *ad hoc* Committee Members Appointed in ICSID Cases in FY2022

**Chart 8:** Arbitrators, Conciliators and *ad hoc* Committee Members Appointed in FY2022 in Cases Registered under the ICSID Convention and Additional Facility Rules – Distribution of Appointments by Geographic Region



**Chart 9**: Arbitrators, Conciliators and *ad hoc* Committee Members Appointed in FY2022 in Cases Registered under the ICSID Convention and Additional Facility Rules – Distribution of Appointments by ICSID and by the Parties (or Party-appointed Arbitrators or Conciliators) by Geographic Region





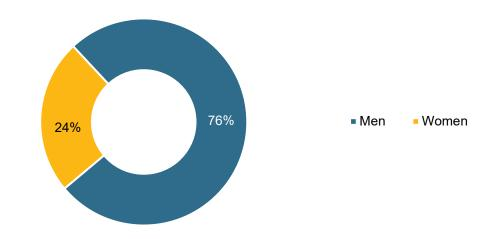
**Chart 10:** State of Nationality of Arbitrators, Conciliators and *ad hoc* Committee Members Appointed in FY2022 in Cases Registered under the ICSID Convention and Additional Facility Rules

| Nationality/ Nationalities | As of June<br>30, 2022 |
|----------------------------|------------------------|
| United States of America   | 15                     |
| United Kingdom             | 12                     |
| France                     | 11                     |
| Spain                      | 10                     |
| Argentina                  | 8                      |
| Germany                    | 8                      |
| Chile                      | 6                      |
| Australia                  | 5                      |
| Bulgaria                   | 5                      |
| Canada                     | 5                      |
| Mexico                     | 5                      |
| Belgium                    | 4                      |
| Netherlands                | 4                      |
| New Zealand                | 4                      |
| Switzerland                | 4                      |
| Argentina / Spain          | 3                      |
| Canada / Italy             | 3                      |
| Canada / United Kingdom    | 3                      |
| Colombia                   | 3                      |
| Costa Rica                 | 3                      |
| Ireland / Germany          | 3                      |
| Pakistan                   | 3                      |
| Portugal                   | 3                      |
| Singapore                  | 3                      |
| Austria                    | 2                      |
| Bahamas                    | 2                      |
| Finland                    | 2                      |
| France / Switzerland       | 2                      |
| Italy                      | 2                      |
| Mexico / Germany           | 2                      |
| Peru / Switzerland         | 2                      |

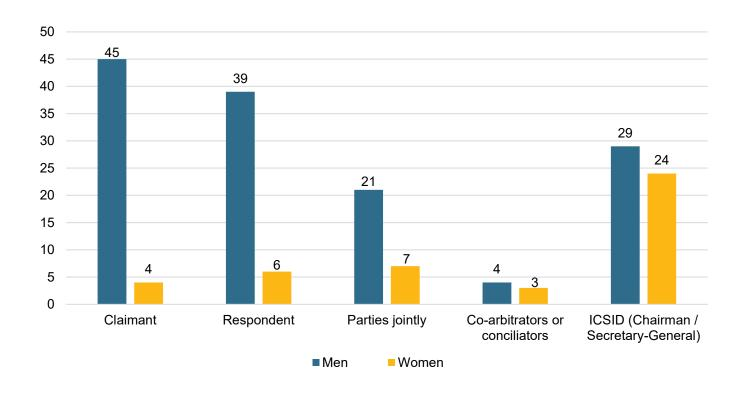
| Nationality/ Nationalities                   | As of June<br>30, 2022 |
|--|------------------------|
| Switzerland / Brazil                         | 2                      |
| United Kingdom / Nigeria                     | 2                      |
| United States of America / France            | 2                      |
| United States of America /<br>New Zealand    | 2                      |
| United States of America /<br>United Kingdom | 2                      |
| Belgium / United States of America           | 1                      |
| Argentina / Portugal                         | 1                      |
| Argentina / United States of America         | 1                      |
| Bangladesh                                   | 1                      |
| Brazil                                       | 1                      |
| Cameroon                                     | 1                      |
| Canada / Ecuador                             | 1                      |
| Canada / New Zealand                         | 1                      |
| Canada / United States of America            | 1                      |
| Egypt  | 1                      |
| France / Sweden                              | 1                      |
| Guatemala                                    | 1                      |
| Iran, Islamic Rep. of / France               | 1                      |
| Ireland / United States of America           | 1                      |
| Japan  | 1                      |
| Kenya  | 1                      |
| Korea, Rep. of                               | 1                      |
| Latvia                                       | 1                      |
| Malaysia                                     | 1                      |
| New Zealand / United Kingdom                 | 1                      |
| Paraguay                                     | 1                      |
| Sweden                                       | 1                      |
| United Kingdom / France                      | 1                      |
| United Kingdom / Italy                       | 1                      |
| Uruguay                                      | 1                      |



Chart 11: Arbitrators, Conciliators and ad hoc Committee Members Appointed in Cases Registered under the ICSID Convention and Additional Facility Rules in FY2022 – Distribution of Appointments by Gender



**Chart 12**: Arbitrators, Conciliators and *ad hoc* Committee Members Appointed in Cases Registered under the ICSID Convention and Additional Facility Rules in FY2022 – Distribution of Appointments by ICSID and by the Parties (or Party-appointed Arbitrators or Conciliators), by Gender



ICSID is the world's leading institution devoted to international investment dispute settlement. It has extensive experience in this field, having administered the majority of all international investment cases. States have agreed on ICSID as a forum for investor-State dispute settlement in most international investment treaties and in numerous investment laws and contracts.

ICSID was established in 1966 by the Convention on the Settlement of Investment Disputes between States and Nationals of Other States (the ICSID Convention). The ICSID Convention is a multilateral treaty formulated by the Executive Directors of the World Bank to further the Bank's objective of promoting international investment. ICSID is an independent, depoliticized and effective dispute-settlement institution. Its availability to investors and States helps to promote international investment by providing confidence in the dispute resolution process. It is also available for State-State disputes under investment treaties and free trade agreements, and as an administrative registry.