

THE ICSID CASELOAD – STATISTICS SPECIAL FOCUS – AFRICA (MAY 2017)



The ICSID Caseload – Statistics

Special Focus – Africa

(May 2017)

This issue of the *ICSID Caseload* – *Statistics (Special Focus* – *Africa)* provides an overview of the ICSID caseload involving African State Parties. It is based on ICSID cases registered as of May 31, 2017.

This document looks at cases involving an African State as the State Party to the dispute and illustrates the number of cases registered, the type of cases registered, the basis of consent to ICSID jurisdiction invoked in such cases, the economic sectors involved, and the geographic origin and type of investors involved in such cases. It also contains data on outcomes in arbitration proceedings involving an African State Party, including further information on disputes decided by tribunals and on settled or discontinued cases.

This document further looks at cases involving African investors and illustrates the number of cases registered, the type of cases registered, the basis of consent to ICSID jurisdiction invoked in such cases, and the economic sectors concerned in disputes involving African investors. It also contains data on outcomes in ICSID arbitration proceedings involving an African investor, including further information on disputes decided by tribunals and on settled or discontinued cases.

Finally, this document looks at the nationalities and geographic origins of arbitrators, conciliators and *ad hoc* committee members appointed in all ICSID cases, including the number of appointments of African nationals serving as arbitrator, conciliator or *ad hoc* committee member in an ICSID proceeding.

The Secretariat welcomes any comments or suggestions by email at ICSIDsecretariat@worldbank.org.



TABLE OF CONTENTS

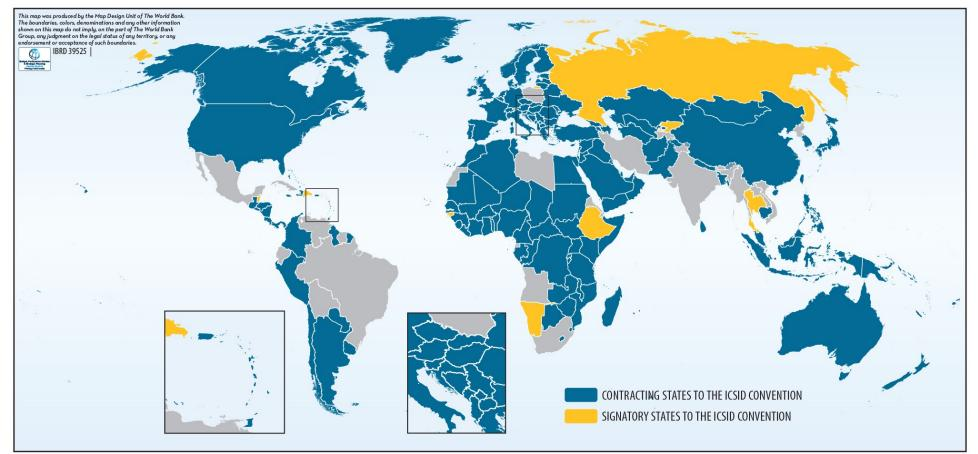
1.	Map of the ICSID Contracting States and Other Signatories to the ICSID Convention (as of May 31, 2017)	5
2.	Map of ICSID Contracting States and Other Signatories to the ICSID Convention in Africa (as of May 31, 2017)	6
3.	Geographic Distribution of All ICSID Cases, by State Party Involved	7
	Chart 1: Geographic Distribution of All Cases Registered under the ICSID Convention and Additional Facility Rules, by Sta Party Involved	ate 7
4.	ICSID Cases Involving an African State Party – Further Details	8
	Chart 2: Number of ICSID Cases involving an African State Party Chart 3: Type of Cases Registered under the ICSID Convention and Additional Facility Rules involving an	8
	African State Party Chart 4: Basis of Consent Invoked to Establish ICSID Jurisdiction in Cases Registered under the ICSID Convention and	10
	Additional Facility Rules involving an African State Party Chart 5: Distribution of Cases Registered under the ICSID Convention and Additional Facility Rules involving an	11
	African State Party, by Economic Sector Chart 6: Cases Registered under the ICSID Convention and Additional Facility Rules involving an African State Party –	12
	Geographic Origin of Investors Chart 7: Cases Registered under the ICSID Convention and Additional Facility Rules involving an African State Party –	13
	Type of Investor Chart 8: Arbitration Proceedings under the ICSID Convention and Additional Facility Rules involving an	14
	African State Party – Outcomes Chart 8a: Arbitration Proceedings under the ICSID Convention and Additional Facility Rules involving an	15
	African State Party – Tribunal Rulings, Settlement & Discontinuances Chart 8b: Disputes Decided by Arbitral Tribunals under the ICSID Convention and Additional Facility Rules involving an	16
	African State Party – Findings Chart 8c: Disputes Settled or Proceedings Otherwise Discontinued under the ICSID Convention and Additional Facility Ru	17 ules
	involving an African State Party – Basis Chart 9 : Conciliation Proceedings under the ICSID Convention and Additional Facility Rules involving an African State –	18
	Outcomes	19
	Chart 10 : Conciliation Proceedings under the ICSID Convention and Additional Facility Rules involving an African State – Commission Reports	19



5.	ICSID Cases involving African Investors – Details	20
	Chart 11: All Cases Registered under the ICSID Convention and Additional Facility Rules – Geographic Origin of Investor	20
	Chart 12: Type of Cases Registered under the ICSID Convention and Additional Facility Rules involving African Investors Chart 13 : Basis of Consent Invoked to Establish ICSID Jurisdiction in Cases Registered under the ICSID Convention and	21
	Additional Facility Rules involving African Investors	22
	Chart 14: Distribution of Cases Registered under the ICSID Convention and Additional Facility Rules involving African	22
	Investors, by Economic Sector	23
	Chart 15: Arbitration Proceedings under the ICSID Convention and Additional Facility Rules involving African Investors –	
	Outcomes	24
	Chart 15a: Arbitration Proceedings under the ICSID Convention and Additional Facility Rules involving African investors –	
	Tribunal Rulings, Settlement & Discontinuances	25
	Chart 15b: Disputes Decided by Arbitral Tribunals under the ICSID Convention and Additional Facility Rules	
	involving African Investors – Findings	26
	Chart 15c: Disputes Settled or Proceedings Otherwise Discontinued under the ICSID Convention and Additional Facility Rules involving African Investors – Basis	27
6.	Arbitrators, Conciliators and ad hoc Committee Members Appointed in ICSID Cases	28
	Chart 16: Arbitrators, Conciliators and ad hoc Committee Members Appointed in Cases Registered under the ICSID	
	Convention and Additional Facility Rules – Distribution of Appointments by ICSID and by the Parties (or Party-appointed	
	Arbitrators) by Geographic Region	28
	Chart 17: State of Nationality of Arbitrators, Conciliators and <i>ad hoc</i> Committee Members from African States	
	Appointed in Cases Registered under the ICSID Convention and Additional Facility Rules	29
A	NNEX 1 – African States and ICSID Membership (as of May 31, 2017)	30
Aľ	NNEX 2 – List of ICSID Cases involving African State Parties (as of May 31, 2017)	32

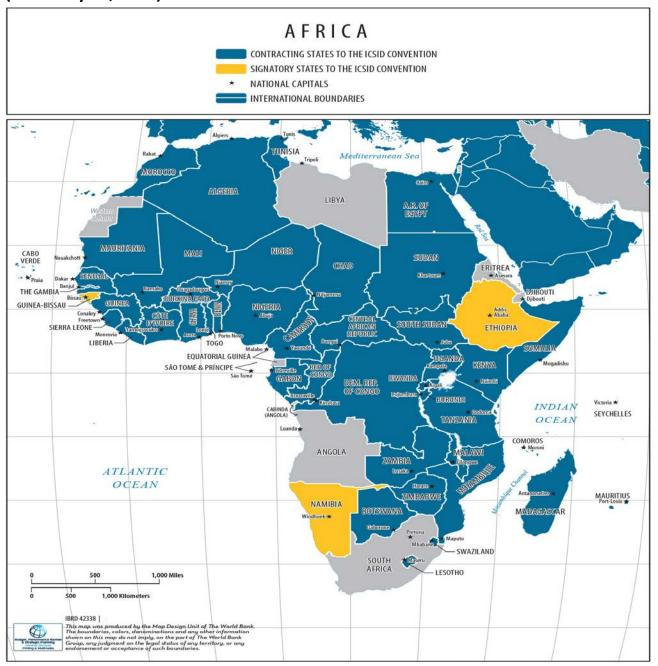


1. Map of the ICSID Contracting States and Other Signatories to the ICSID Convention (as of May 31, 2017)





2. Map of ICSID Contracting States and Other Signatories to the ICSID Convention in Africa (as of May 31, 2017)

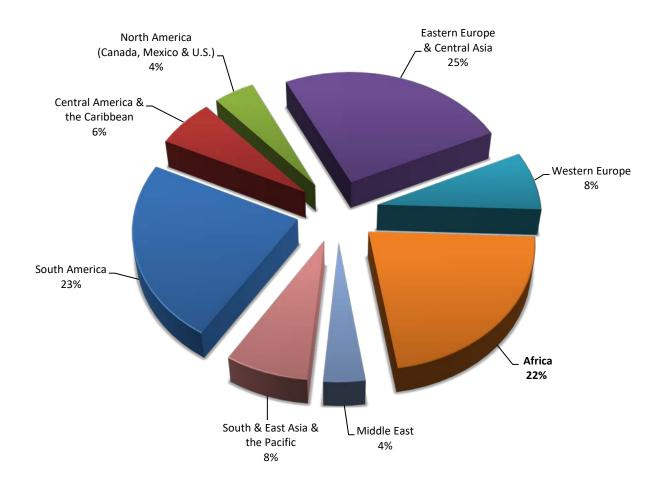




3. Geographic Distribution of All ICSID Cases, by State Party Involved

As of May 31, 2017, ICSID had registered 613 cases under the ICSID Convention and Additional Facility Rules. One hundred and thirty-five (135) of these cases (22%) involved an African State Party. A list of the African States is attached as Annex 1. For a complete list of cases registered by ICSID involving an African State, see Annex 2.

Chart 1: Geographic Distribution of All Cases Registered under the ICSID Convention and Additional Facility Rules, by State Party Involved*:



* The classification of the geographic regions above is based on the World Bank's regional system, available at http://web.worldbank.org/WBSITE/EXTERNAL/COUNTRIES/0,,pagePK:180619~theSitePK:136917,00.html, and also includes World Bank donor countries.



4. ICSID Cases Involving an African State Party – Further Details

Chart 2: Number of ICSID Cases involving an African State Party:

The chart below lists each African State and the number of arbitration and conciliation cases in which each has been involved. A complete list of ICSID cases involving an African State Party is attached as Annex 2. In addition, procedural details about each case can be found on the ICSID website at www.worldbank.org/icsid.

	African State	Number of ICSID Cases
1.	Algeria	6
2.	Angola	0
3.	Benin	0
4.	Botswana	0
5.	Burkina Faso	1
6.	Burundi	4
7.	Cabo Verde	1
8.	Cameroon	5
9.	Central African Republic	3
10.	Chad	0
11.	Comoros	0
12.	Congo, Democratic Rep. of	9
13.	Congo, Rep. of	4
14.	Côte d'Ivoire	3
15.	Djibouti	0
16.	Egypt, Arab Rep. of	29
17.	Equatorial Guinea	3
18.	Eretria	0
19.	Ethiopia	0
20.	Gabon	4
21.	Gambia, The	4
22.	Ghana	3
23.	Guinea	7
24.	Guinea-Bissau	0
25.	Kenya	3
26.	Lesotho	0
27.	Liberia	3
28.	Libya	1
29.	Madagascar	3



	African State	Number of ICSID Cases
30.	Malawi	0
31.	Mali	2
32.	Mauritania	1
33.	Mauritius	1
34.	Morocco	3
35.	Mozambique	1
36.	Namibia	0
37.	Niger	2
38.	Nigeria	3
39.	Rwanda	1
40.	São Tomé and Principe	0
41.	Senegal	4
42.	Seychelles	1
43.	Sierra Leone	0
44.	Somalia	0
45.	South Africa	1
46.	South Sudan	1
47.	Sudan	1
48.	Swaziland	0
49.	Tanzania	5
50.	Тодо	2
51.	Tunisia	4
52.	Uganda	3
53.	Western Sahara	0
54.	Zambia	0
55.	Zimbabwe	3



Chart 3: Type of Cases Registered under the ICSID Convention and Additional Facility Rules involving an African State Party:

Of the 135 ICSID cases involving an African State Party, 123 were commenced under the ICSID Convention, and 4 were initiated under the Additional Facility Rules. As of May 31, 2017, 6 conciliation cases were commenced under the ICSID Convention and 2 conciliation cases were initiated under the Additional Facility Rules involving an African State Party.

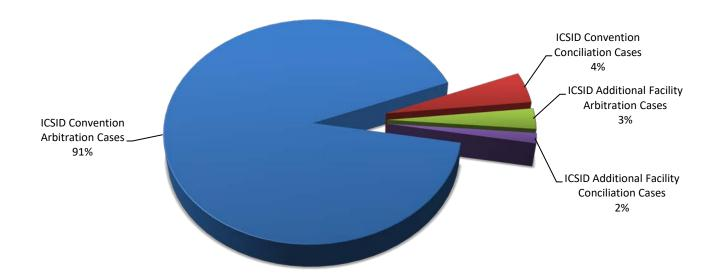




Chart 4: Basis of Consent Invoked to Establish ICSID Jurisdiction in Cases Registered under the ICSID Convention and Additional Facility Rules involving an African State Party:

Of the 135 ICSID cases involving an African State Party, 45% were based on the State's consent to arbitrate or conciliate established in bilateral investment treaties negotiated by the States. Thirty-nine per cent (39%) of the cases relied on consent found in an investment contract between the investor and the Host-State and 16% of cases relied on the investment law of the Host-State.

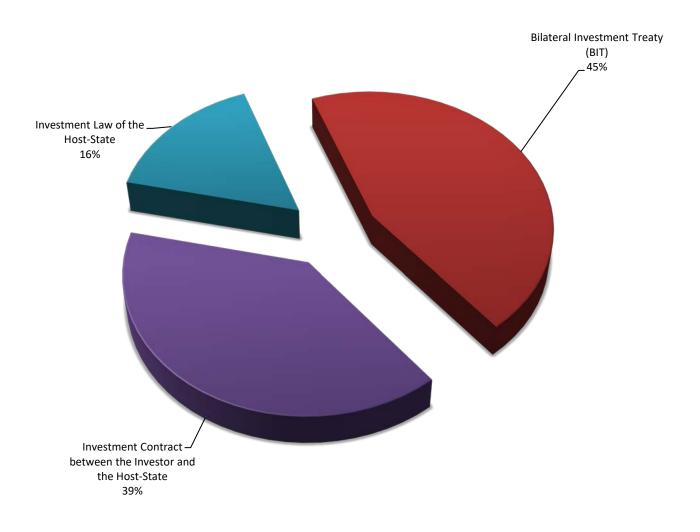
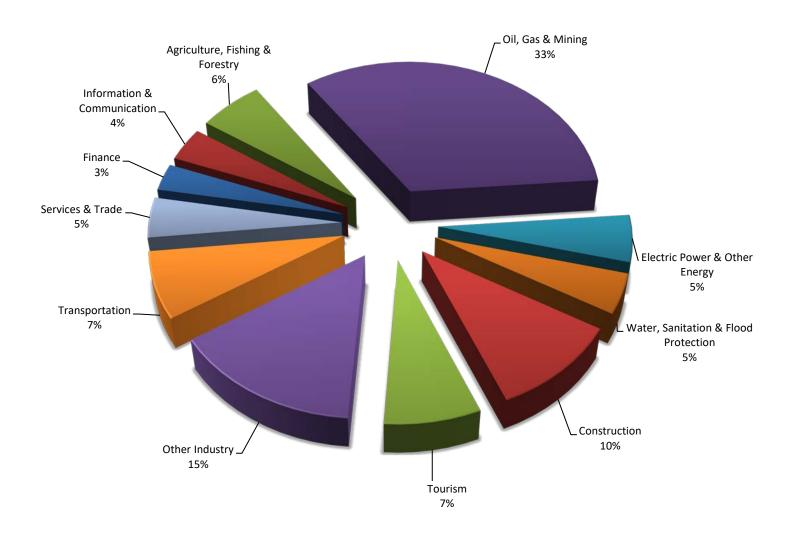




Chart 5: Distribution of Cases Registered under the ICSID Convention and Additional Facility Rules involving an African State Party, by Economic Sector*:

The 135 disputes involving an African State arose in the context of a variety of economic sectors.



* This sector classification is based on the World Bank's sector codes, available at http://siteresources.worldbank.org/PROJECTS/Resources/SectorCodesLists.pdf.



Chart 6: Cases Registered under the ICSID Convention and Additional Facility Rules involving an African State Party – Geographic Origin of Investors:

In the 135 ICSID cases involving an African State Party, 21% were commenced by an African investor ("Intra-Africa Disputes"). The remaining 79% were commenced by investors from States outside Africa.






Chart 7: Cases Registered under the ICSID Convention and Additional Facility Rules involving an African State Party – Type of Investor:

Of the 135 ICSID cases involving an African State Party, 19% were instituted by individual persons ("natural persons"). Seventy-nine (79%) involved juridical persons. This term refers to legal entities such as corporations, partnerships, or joint ventures, and includes small and medium sized enterprises, as well as large companies. A further 2% involved cases brought by a State Party or State Entity.

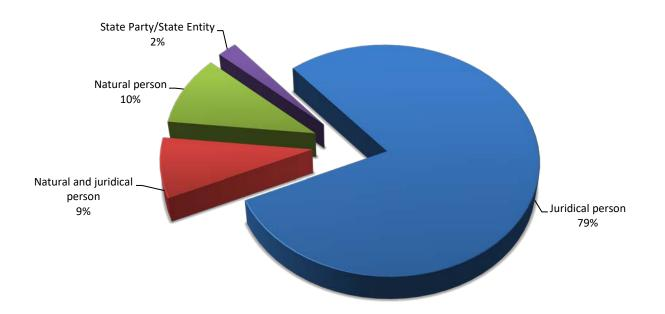




Chart 8: Arbitration Proceedings under the ICSID Convention and Additional Facility Rules involving an African State Party – Outcomes:

In the arbitrations involving an African State Party that have concluded, 42% were settled by the parties or discontinued before a final determination of the tribunal. The basis for settlement or discontinuance is indicated in Chart 8c.

The other 58% were resolved by a final award by the tribunal. Where the tribunal rendered a final award, 22% of the awards declined jurisdiction, a further 22% dismissed all claims, and 56% upheld the claims in part or in full (see Chart 8b).

An overview of the outcomes of all concluded arbitrations involving an African State Party is indicated in Chart 8a.

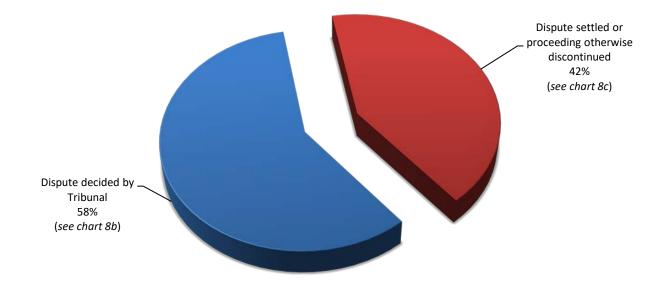




Chart 8a: Arbitration Proceedings under the ICSID Convention and Additional Facility Rules involving a State Party involving an African State – Tribunal Rulings, Settlement & Discontinuances:

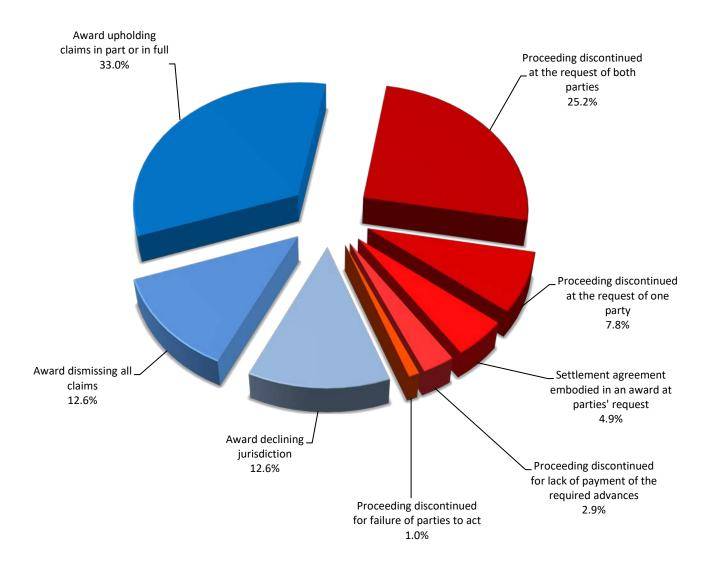




Chart 8b: Disputes Decided by Arbitral Tribunals under the ICSID Convention and Additional Facility Rules involving an African State Party – Findings:

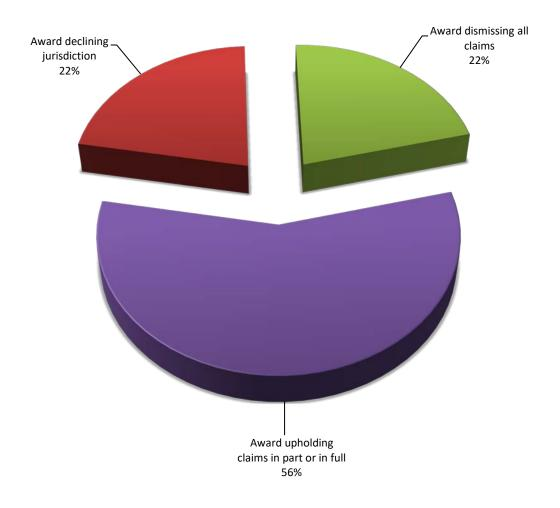
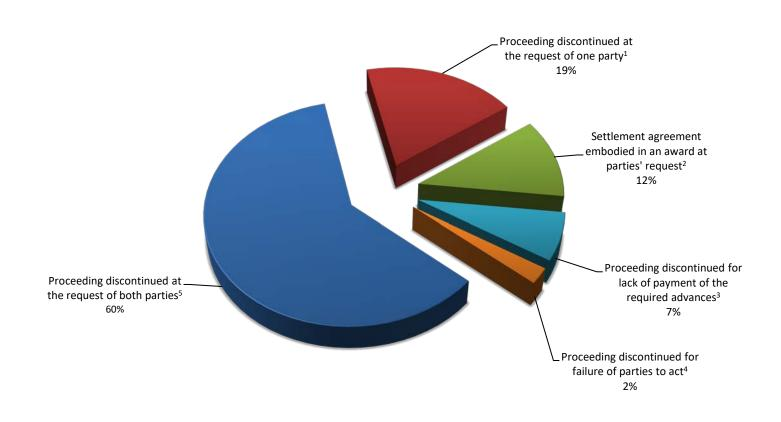




Chart 8c: Disputes Settled or Proceedings Otherwise Discontinued under the ICSID Convention and Additional Facility Rules involving an African State Party – Basis:



¹ ICSID Arbitration Rule 44. No case concluded to date on the basis of Arbitration (Additional Facility) Rule 50.


- ² ICSID Arbitration Rule 43(2). No case concluded to date on the basis of Arbitration (Additional Facility) Rule 49(2).
- ³ ICSID Administrative & Financial Regulation 14(3)(d).
- ⁴ ICSID Arbitration Rule 45. No case concluded to date on the basis of Arbitration (Additional Facility) Rule 51.
- ⁵ ICSID Arbitration Rule 43(1) and Arbitration (Additional Facility) Rule 49(1).



Chart 9: Conciliation Proceedings under the ICSID Convention and Additional Facility Rules involving an African State Party – Outcomes:



Chart 10: Conciliation Proceedings under ICSID Convention and Additional Facility Rules involving an African State Party – Commission Reports:





5. ICSID Cases involving African Investors – Details

Chart 11: All Cases Registered under the ICSID Convention and Additional Facility Rules – Geographic Origin of Investor:

Investors of African origin were involved in 5% of registered ICSID cases. The data is based on the nationality of investors as reported at the time of registration.

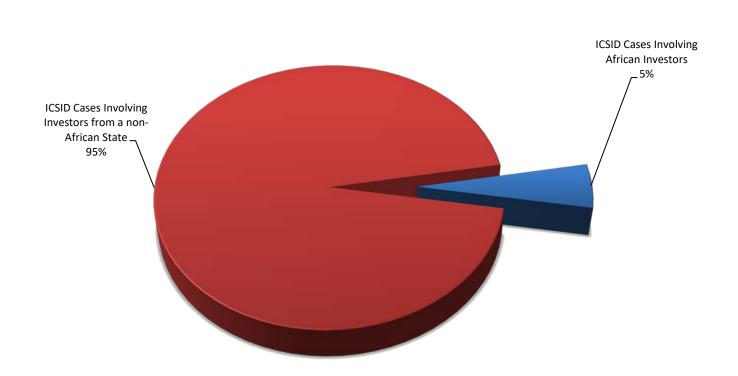




Chart 12: Type of Cases Registered under the ICSID Convention and Additional Facility Rules involving African Investors:

Investors of African origin relied primarily on the arbitration mechanism established by the ICSID Convention (90%), and the Additional Facility Rules (6.7%). In addition, 3.3% of the cases involving an African investor were conciliation proceedings under the ICSID Convention.

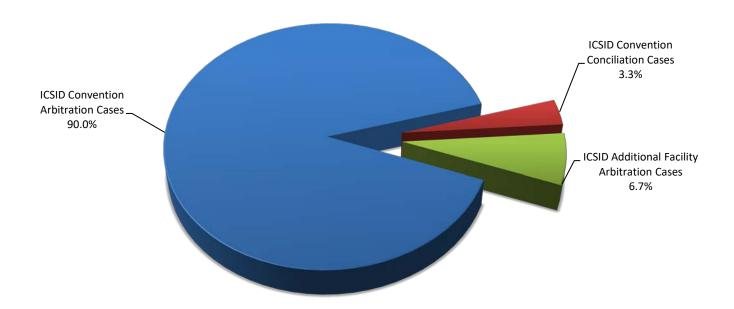




Chart 13: Basis of Consent Invoked to Establish ICSID Jurisdiction in Cases Registered under the ICSID Convention and Additional Facility Rules involving African Investors:

Of the ICSID cases involving an African investor, 28% were based on the State's consent to arbitrate or conciliate in bilateral investment treaties negotiated by the State. Forty-six percent (46%) relied on an ICSID dispute settlement provision in an investment contract between the investor and the Host-State. The remaining cases invoked the State's consent to ICSID jurisdiction found in the investment law of the Host-State (26%).

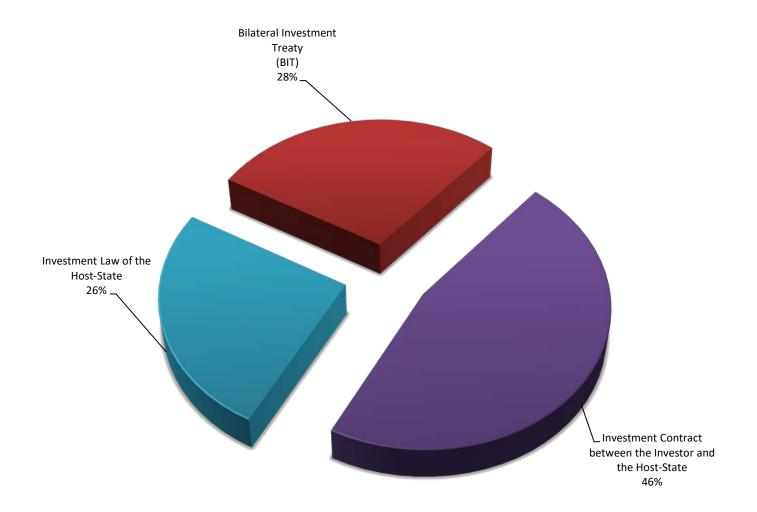
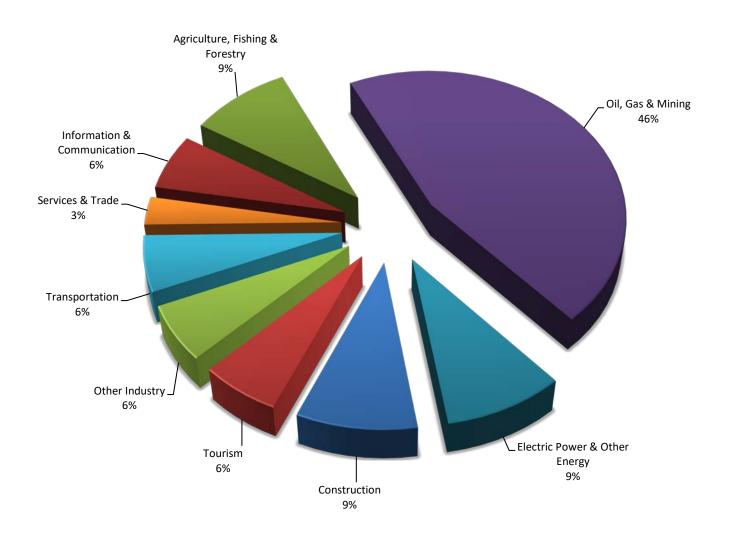




Chart 14: Distribution of Cases Registered under the ICSID Convention and Additional Facility Rules involving African Investors, by Economic Sector*:

The disputes involving an African investor concerned a variety of economic sectors.



* This sector classification is based on the World Bank's sector codes, available at http://siteresources.worldbank.org/PROJECTS/Resources/SectorCodesLists.pdf.



Chart 15: Arbitration Proceedings under the ICSID Convention and Additional Facility Rules involving African Investors – Outcomes:

In the ICSID arbitrations involving an African investor that have been concluded, 30% were settled by the parties or discontinued before a final determination of the tribunal. The basis for settlement or discontinuance is indicated in Chart 15c.

The other 70% were resolved in a final award by the tribunal. Where the tribunal rendered a final award, 38% of the awards declined jurisdiction, 6% dismissed all claims, and 56% upheld the claims in part or in full (see Chart 15b).

An overview of the outcomes of all concluded arbitrations involving an investor from an African State Party is indicated in Chart 15a.

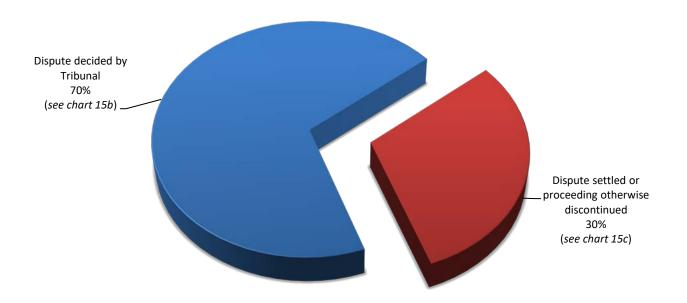




Chart 15a: Arbitration Proceedings under the ICSID Convention and Additional Facility Rules involving African investors – Tribunal Rulings, Settlement & Discontinuances:

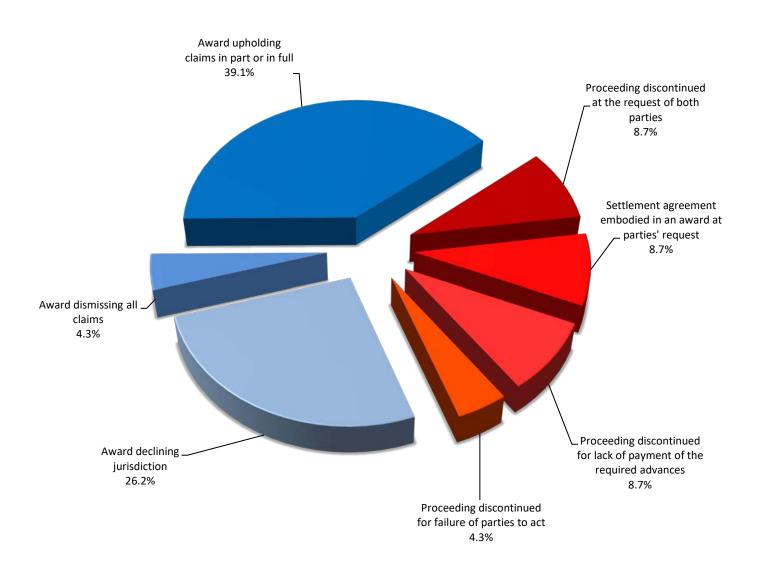




Chart 15b: Disputes Decided by Arbitral Tribunals under the ICSID Convention and Additional Facility Rules involving African Investors – Findings:

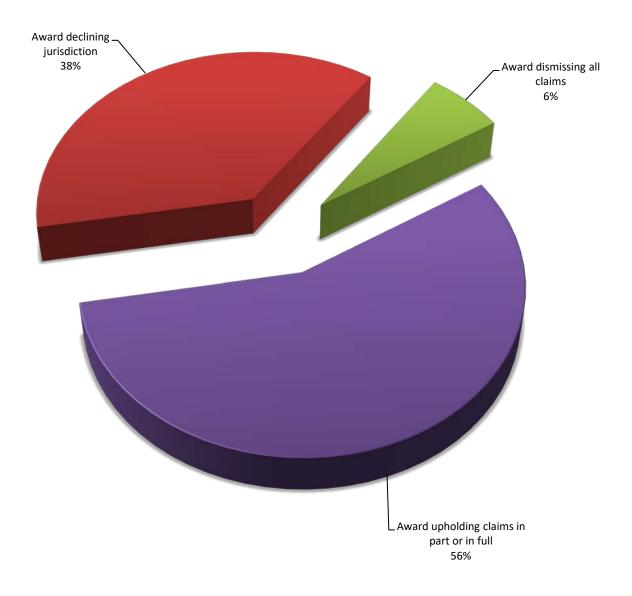
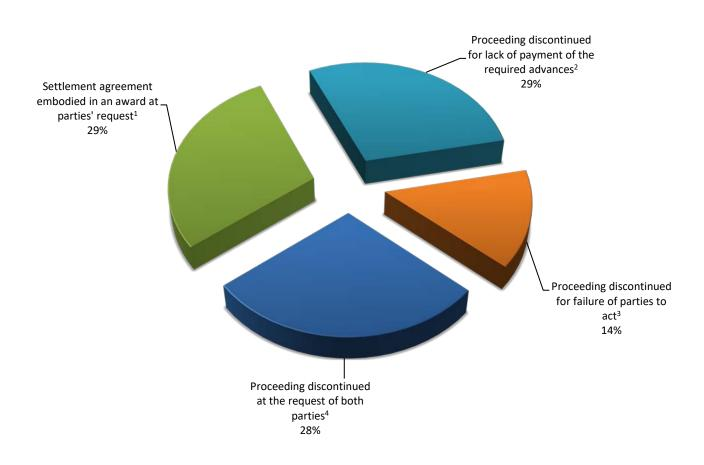




Chart 15c: Disputes Settled or Proceedings Otherwise Discontinued under the ICSID Convention and Additional Facility Rules involving African Investors – Basis:



¹ICSID Arbitration Rule 43(2). No case concluded to date on the basis of Arbitration (Additional Facility) Rule 49(2).

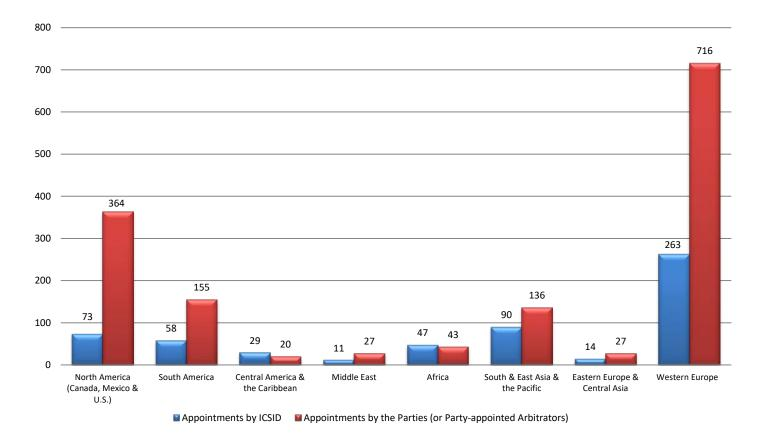
- ² ICSID Administrative & Financial Regulation 14(3)(d).
- ³ ICSID Arbitration Rule 45. No case concluded to date on the basis of Arbitration (Additional Facility) Rule 51.
- ⁴ ICSID Arbitration Rule 43(1). No case concluded to date on the basis of Arbitration (Additional Facility) Rule 49(1).



6. Arbitrators, Conciliators and ad hoc Committee Members Appointed in ICSID Cases

Chart 16: Arbitrators, Conciliators and *ad hoc* Committee Members Appointed in Cases Registered under the ICSID Convention and Additional Facility Rules – Distribution of Appointments by ICSID and by the Parties (or Party-appointed Arbitrators) by Geographic Region*:

In approximately 72% of the appointments made in ICSID cases, the parties select the appointees (indicated in red, below). A number of such appointees are nationals of an Africa State. The remaining 28% of appointments are made by ICSID (indicated in blue, below).



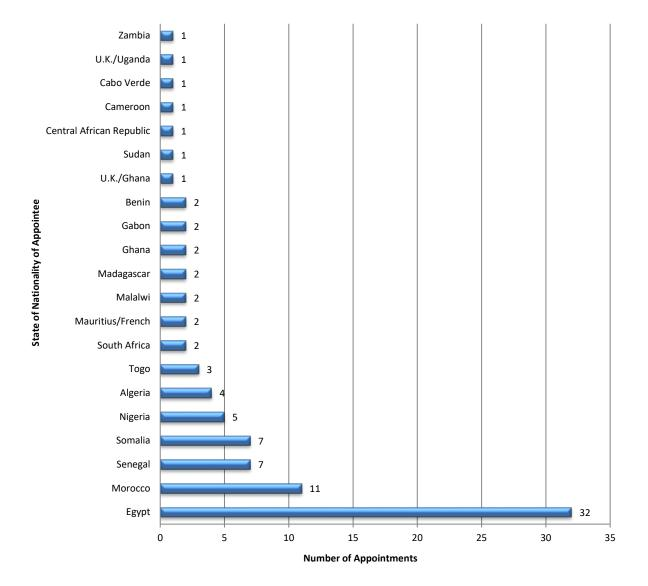
* The classification of the geographic regions above is based on the World Bank's regional system, available at

http://web.worldbank.org/WBSITE/EXTERNAL/COUNTRIES/0,,pagePK:180619~theSitePK:136917,00.html, and also includes World Bank donor countries. The chart reflects appointments made to Tribunals and *ad hoc* Committees constituted until May 31, 2017.



Chart 17: State of Nationality of Arbitrators, Conciliators and *ad hoc* Committee Members from African States Appointed in Cases Registered under the ICSID Convention and Additional Facility Rules:

A number of African nationals served as arbitrators, conciliators or *ad hoc* Committee members in ICSID cases. In total, about 4% of all appointments made in ICSID cases involved nationals from an African State.





ANNEX 1 – African States and ICSID Membership (as of May 31, 2017)

	DATE OF SIGNATURE OF	DATE OF ENTRY INTO FORCE OF
	ICSID CONVENTION	ICSID CONVENTION
Algeria	Apr. 17, 1995	Mar. 22, 1996
Angola		
Benin	Sep. 10, 1965	Oct. 14, 1966
Botswana	Jan.15, 1970	Feb. 14, 1970
Burkina Faso	Sep. 16, 1965	Oct. 14, 1966
Burundi	Feb. 17, 1967	Dec. 5, 1969
Cabo Verde	Dec. 20, 2010	Jan. 26, 2011
Cameroon	Sep. 23, 1965	Feb. 2, 1967
Central African Republic	Aug. 26, 1965	Oct. 14, 1966
Chad	May 12, 1966	Oct. 14, 1966
Comoros	Sep. 26, 1978	Dec. 7, 1978
Congo, Democratic Rep. of	Oct. 29, 1968	May 29, 1970
Congo, Rep. of	Dec. 27, 1965	Oct. 14, 1966
Côte d'Ivoire	June 30, 1965	Oct. 14, 1966
Djibouti		
Egypt, Arab Rep. of	Feb. 11, 1972	June 2, 1972
Equatorial Guinea		·
Eretria		
Ethiopia	Sep. 21, 1965	
Gabon	Sep. 21, 1965	Oct. 14, 1966
Gambia, The	Oct. 1, 1974	Jan. 26, 1975
Ghana	Nov. 26, 1965	Oct. 14, 1966
Guinea	Aug. 27, 1968	Dec. 4, 1968
Guinea-Bissau	Sep. 4, 1991	
Kenya	May 24, 1966	Feb. 2, 1967
Lesotho	Sep. 19, 1968	Aug. 7, 1969
Liberia	Sep. 3, 1965	July 16, 1970
Libya		
Madagascar	June 1, 1966	Oct. 14, 1966
Malawi	June 9, 1966	Oct. 14, 1966
Mali	Apr. 9, 1976	Feb. 2, 1978
Mauritania	July 30, 1965	Oct. 14, 1966
Mauritius	June 2, 1969	July 2, 1969
Morocco	Oct. 11, 1965	June 10, 1967
Mozambique	Apr. 4, 1995	July 7, 1995



	DATE OF SIGNATURE OF	DATE OF ENTRY INTO FORCE OF
	ICSID CONVENTION	ICSID CONVENTION
Namibia	Oct. 26, 1998	
Niger	Aug. 23, 1965	Dec. 14, 1966
Nigeria	July 13, 1965	Oct. 14, 1966
Rwanda	Apr. 21, 1978	Nov. 14, 1979
São Tomé and Principe	Oct. 1, 1999	June 13, 2013
Senegal	Sep. 26, 1966	May 21, 1967
Seychelles	Feb. 16, 1978	Apr. 19, 1978
Sierra Leone	Sep. 27, 1965	Oct. 14, 1966
Somalia	Sep. 27, 1965	Mar. 30, 1968
South Africa		
South Sudan	Apr. 18, 2012	May 18, 2012
Sudan	Mar. 15, 1967	May 9, 1973
Swaziland	Nov. 3, 1970	July 14, 1971
Tanzania	Jan. 10, 1992	June 17, 1992
Тодо	Jan. 24, 1966	Sep. 10, 1967
Tunisia	May 5, 1965	Oct. 14, 1966
Uganda	June 7, 1966	Oct. 14, 1966
Western Sahara		
Zambia	June 17, 1970	July 17, 1970
Zimbabwe	Mar. 25, 1991	June 19, 1994



ANNEX 2 – List of ICSID Cases involving African State Parties (as of May 31, 2017)

	Case No.	<u>Claimant(s)</u>		<u>Respondent</u>
1.	ARB/72/1	Holiday Inns S.A. and others	۷.	Morocco
2.	ARB/74/1	Adriano Gardella S.p.A.	۷.	Côte d'Ivoire
3.	ARB/76/1	Gabon	۷.	Société Serete S.A.
4.	ARB/77/1	AGIP S.p.A.	٧.	People's Republic of the Congo
5.	ARB/77/2	S.A.R.L. Benvenuti & Bonfant	٧.	People's Republic of the Congo
6.	ARB/78/1	Guadalupe Gas Products Corporation	v.	Nigeria
7.	ARB/81/2	Klöckner Industrie-Anlagen GmbH and others	V.	United Republic of Cameroon and Société Camerounaise des Engrais
8.	CONC/82/1	SEDITEX Engineering Beratungsgesellschaft für die Textilindustrie m.b.H.	v.	Democratic Republic of Madagascar
9.	ARB/82/1	Société Ouest Africaine des Bétons Industriels	v.	Republic of Senegal
10.	ARB/83/2	Liberian Eastern Timber Corporation	۷.	Republic of Liberia
11.	ARB/84/1	Atlantic Triton Company Limited	۷.	People's Revolutionary Republic of Guinea
12.	ARB/84/3	Southern Pacific Properties (Middle East) Limited	V.	Arab Republic of Egypt
13.	ARB/84/4	Maritime International Nominees Establishment	v.	Republic of Guinea
14.	ARB/86/1	Ghaith R. Pharaon	٧.	Republic of Tunisia
15.	ARB/87/1	Société d'Etudes de Travaux et de Gestion SETIMEG S.A.	V.	Republic of Gabon
16.	ARB/89/1	Manufacturers Hanover Trust Company	V.	Arab Republic of Egypt and General Authority for Investment and Free Zones



	Case No.	<u>Claimant(s)</u>		Respondent
17.	ARB/92/1	Vacuum Salt Products Ltd.	٧.	Republic of Ghana
18.	ARB/93/1	American Manufacturing & Trading, Inc.	v.	Democratic Republic of the Congo
19.	CONC/94/1	SEDITEX Engineering Beratungsgesellschaft für die Textilindustrie m.b.H.	v.	Madagascar
20.	ARB/95/3	Antoine Goetz and others	٧.	Republic of Burundi
21.	ARB/97/1	Société d'Investigation de Recherche et d'Exploitation Minière	v.	Burkina Faso
22.	ARB/97/2	Société Kufpec (Congo) Limited	۷.	Republic of Congo
23.	ARB/97/8	Compagnie Française pour le Développement des Fibres Textiles	V.	Côte d'Ivoire
24.	ARB/98/3	International Trust Company of Liberia	۷.	Republic of Liberia
25.	ARB/98/4	Wena Hotels Limited	۷.	Arab Republic of Egypt
26.	ARB/98/7	Banro American Resources, Inc. and Société Aurifère du Kivu et du Maniema S.A.R.L.	v.	Democratic Republic of the Congo
27.	ARB/98/8	Tanzania Electric Supply Company Limited	۷.	Independent Power Tanzania Limited
28.	ARB/99/5	Alimenta S.A.	٧.	Republic of The Gambia
29.	ARB/99/6	Middle East Cement Shipping and Handling Co. S.A.	v.	Arab Republic of Egypt
30.	ARB/99/7	Patrick Mitchell	۷.	Democratic Republic of the Congo
31.	ARB/00/4	Salini Construttori S.p.A. and Italstrade S.p.A.	V.	Kingdom of Morocco
32.	ARB/00/6	Consortium R.F.C.C.	۷.	Kingdom of Morocco
33.	ARB/00/7	World Duty Free Company Limited	۷.	Republic of Kenya



	Case No.	<u>Claimant(s)</u>		<u>Respondent</u>
34.	ARB/00/8	Ridgepointe Overseas Developments, Ltd.	v.	Democratic Republic of the Congo and Générale des Carrières et des Mines
35.	ARB/01/2	Antoine Goetz & others	٧.	Republic of Burundi
36.	ARB/01/5	Société d'Exploitation des Mines d'Or de Sadiola S.A.	v.	Republic of Mali
37.	ARB/02/4	Lafarge	٧.	Republic of Cameroon
38.	ARB/02/9	Champion Trading Company and Ameritrade International, Inc.	v.	Arab Republic of Egypt
39.	ARB/02/14	CDC Group plc	٧.	Republic of the Seychelles
40.	ARB/02/15	Ahmonseto, Inc. and others	٧.	Arab Republic of Egypt
41.	ARB/03/8	Consortium Groupement L.E.S.I DIPENTA	v.	People's Democratic Republic of Algeria
42.	ARB/03/11	Joy Mining Machinery Limited	v.	Arab Republic of Egypt
43.	ARB/03/14	Miminco LLC and others	v.	Democratic Republic of the Congo
44.	CONC/03/1	TG World Petroleum Limited	٧.	Republic of Niger
45.	ARB/04/5	Compagnie d'Exploitation du Chemin de Fer Transgabonais	v.	Gabonese Republic
46.	ARB/04/11	Russell Resources International Limited and others	v.	Democratic Republic of the Congo
47.	ARB/04/12	ABCI Investments Limited	٧.	Republic of Tunisia
48.	ARB/04/13	Jan de Nul N.V. and Dredging International N.V.	v.	Arab Republic of Egypt
49.	ARB/05/3	LESI, S.p.A. and Astaldi, S.p.A.	۷.	People's Democratic Republic of Algeria
50.	ARB/05/6	Bernardus Henricus Funnekotter and others	v.	Republic of Zimbabwe
51.	CONC/05/1	Togo Electricité	٧.	Republic of Togo
52.	ARB/05/15	Waguih Elie George Siag and Clorinda Vecci	v.	Arab Republic of Egypt
53.	ARB/05/19	Helnan International Hotels A/S	٧.	Arab Republic of Egypt



	Case No.	<u>Claimant(s)</u>		<u>Respondent</u>
54.	ARB/05/21	African Holding Company of America, Inc. and Société Africaine de Construction au Congo S.A.R.L.	V.	Democratic Republic of the Congo
55.	ARB/05/22	Biwater Gauff (Tanzania) Limited	۷.	United Republic of Tanzania
56.	ARB/06/7	Togo Electricité and GDF-Suez Energie Services	٧.	Republic of Togo
57.	ARB/06/12	Scancem International ANS	۷.	Republic of Congo
58.	ARB(AF)/07/1	Piero Foresti, Laura de Carli and others	۷.	Republic of South Africa
59.	ARB/07/2	RSM Production Corporation	۷.	Central African Republic
60.	ARB/07/10	M. Meerapfel Söhne AG	٧.	Central African Republic
61.	ARB/07/18	Shell Nigeria Ultra Deep Limited	۷.	Federal Republic of Nigeria
62.	CONC/07/1	Shareholders of SESAM	٧.	Central African Republic
63.	ARB/07/24	Gustav FW Hamester GmbH & Co KG	۷.	Republic of Ghana
64.	ARB/08/17	Participaciones Inversiones Portuarias SARL	۷.	Gabonese Republic
65.	ARB/08/18	Malicorp Limited	۷.	Arab Republic of Egypt
66.	ARB/08/20	Millicom International Operations B.V. and Sentel GSM S.A.	V.	Republic of Senegal
67.	ARB/09/14	Mærsk Olie, Algeriet A/S	v.	People's Democratic Republic of Algeria
68.	ARB/09/15	H&H Enterprises Investments, Inc.	v.	Arab Republic of Egypt
69.	ARB/09/19	Carnegie Minerals (Gambia) Limited	۷.	Republic of The Gambia
70.	ARB/10/4	Antoine Abou Lahoud and Leila Bounafeh-Abou Lahoud	v.	Democratic Republic of the Congo
71.	ARB/10/10	Olyana Holdings LLC	٧.	Republic of Rwanda
72.	ARB/10/12	Standard Chartered Bank	٧.	United Republic of Tanzania



	Case No.	<u>Claimant(s)</u>		<u>Respondent</u>
73.	ARB/10/15	Bernhard von Pezold and others	۷.	Republic of Zimbabwe
74.	ARB/10/20	Standard Chartered Bank (Hong Kong) Limited	۷.	Tanzania Electric Supply Company Limited
75.	ARB/10/21	International Quantum Resources Limited, Frontier SPRL and Compagnie Minière de Sakania SPRL	v.	Democratic Republic of the Congo
76.	ARB/10/25	Border Timbers Limited, Timber Products International (Private) Limited, and Hangani Development Co. (Private) Limited	v.	Republic of Zimbabwe
77.	ARB/11/6	Bawabet Al Kuwait Holding Company	۷.	Arab Republic of Egypt
78.	ARB/11/7	National Gas S.A.E.	۷.	Arab Republic of Egypt
79.	ARB/11/11	AHS Niger and Menzies Middle East and Africa S.A.	V.	Republic of Niger
80.	ARB/11/14	Diamond Fields Liberia, Inc.	۷.	Republic of Liberia
81.	ARB/11/16	Hussain Sajwani, Damac Park Avenue for Real Estate Development S.A.E., and Damac Gamsha Bay for Development S.A.E.	v.	Arab Republic of Egypt
82.	CONC/11/1	RSM Production Corporation	٧.	Republic of Cameroon
83.	ARB/11/29	Getma International and others	۷.	Republic of Guinea
84.	ARB/11/32	Indorama International Finance Limited	۷.	Arab Republic of Egypt
85.	ARB(AF)/12/2	Grupo Francisco Hernando Contreras	V.	Republic of Equatorial Guinea
86.	ARB/12/8	Société Industrielle des Boissons de Guinée	۷.	Republic of Guinea
87.	CONC(AF)/12/1	Hess Equatorial Guinea, Inc. and Tullow Equatorial Guinea Limited	v.	Republic of Equatorial Guinea



	Case No.	<u>Claimant(s)</u>		<u>Respondent</u>
88.	ARB/12/11	Ampal-American Israel Corporation and others	v.	Arab Republic of Egypt
89.	ARB/12/15	Veolia Propreté	٧.	Arab Republic of Egypt
90.	CONC(AF)/12/2	Republic of Equatorial Guinea	v.	CMS Energy Corporation and others
91.	ARB/12/26	Sudapet Company Limited	٧.	Republic of South Sudan
92.	ARB/12/30	Lundin Tunisia B. V.	٧.	Republic of Tunisia
93.	ARB/12/32	Gelsenwasser AG	v.	People's Democratic Republic of Algeria
94.	ARB/12/34	Tullow Uganda Operations PTY LTD	v.	Republic of Uganda
95.	ARB/12/35	Orascom TMT Investments S.à r.l.	v.	People's Democratic Republic of Algeria
96.	ARB/12/36	Société Civile Immobilière de Gaëta	۷.	Republic of Guinea
97.	ARB/13/3	Ossama Al Sharif	۷.	Arab Republic of Egypt
98.	ARB/13/4	Ossama Al Sharif	٧.	Arab Republic of Egypt
99.	ARB/13/5	Ossama Al Sharif	٧.	Arab Republic of Egypt
100.	ARB/13/7	Joseph Houben	٧.	Republic of Burundi
101.	ARB/13/14	RSM Production Company	٧.	Republic of Cameroon
102.	ARB/13/15	Lundin Tunisia B.V.	٧.	Republic of Tunisia
103.	ARB/13/16	Société des Mines de Loulo S.A.	v.	Republic of Mali
104.	ARB/13/20	Interocean Oil Development Company and Interocean Oil Exploration Company	v.	Federal Republic of Nigeria
105.	ARB/13/23	ASA International S.p.A.	٧.	Arab Republic of Egypt
106.	ARB/13/25	Tullow Uganda Operations Pty Ltd and Tullow Uganda Limited	v.	Republic of Uganda
107.	ARB/13/29	Cementos La Union S.A. and Aridos Jativa S.L.U	v.	Arab Republic of Egypt



	<u>Case No.</u>	<u>Claimant(s)</u>		<u>Respondent</u>
108.	ARB/13/34	Courts (Indian Ocean) Limited and Courts Madagascar S.A.R.L.	۷.	Republic of Madagascar
109.	ARB/13/37	Utsch M.O.V.E.R.S. International GmbH, Erich Utsch Aktiengesellschaft, and Mr. Helmut Jungbluth	v.	Arab Republic of Egypt
110.	ARB/14/2	Michael Dagher	٧.	Republic of the Sudan
111.	ARB/14/4	Unión Fenosa Gas, S.A.	٧.	Arab Republic of Egypt
112.	ARB/14/6	African Petroleum Gambia Limited (Block A1)	v.	Republic of The Gambia
113.	ARB/14/7	African Petroleum Gambia Limited (Block A4)	v.	Republic of The Gambia
114.	ARB(AF)/14/2	Oded Besserglik	٧.	Republic of Mozambique
115.	ARB/14/19	VICAT	٧.	Republic of Senegal
116.	ARB/14/22	BSG Resources Limited	٧.	Republic of Guinea
117.	ARB/14/23	Tamagot Bumi S.A. and Bumi Mauritania S.A.	۷.	Islamic Republic of Mauritania
118.	ARB/14/31	Tariq Bashir and SA Interpétrol Burundi	V.	Republic of Burundi
119.	ARB/15/7	WalAm Energy Inc.	٧.	Republic of Kenya
120.	ARB/15/11	Total E&P Uganda BV	٧.	Republic of Uganda
121.	ARB/15/12	PT Ventures, SGPS, S.A.	٧.	Republic of Cabo Verde
122.	ARB/15/18	Capital Financial Holdings Luxembourg S.A.	۷.	Republic of Cameroon
123.	ARB/15/21	Menzies Middle East and Africa S.A. and Aviation Handling International Ltd.	v.	Republic of Senegal
124.	ARB/15/29	Cortec Mining Kenya Limited, Cortec (Pty) Limited and Stirling Capital Limited	v.	Republic of Kenya
125.	ARB(AF)/15/1	Strabag SE	٧.	Libya
126.	ARB/15/41	Standard Chartered Bank (Limited) Hong Kong	v.	United Republic of Tanzania
127.	ARB/15/46	BSG Resources (Guinea) Limited and BSG Resources (Guinea) SÀRL	v.	Republic of Guinea



	Case No.	<u>Claimant(s)</u>		<u>Respondent</u>
128.	ARB/15/47	ArcelorMittal S.A.	٧.	Arab Republic of Egypt
129.	ARB/16/1	Al Jazeera Media Network	٧.	Arab Republic of Egypt
130.	ARB/16/2	Champion Holding Company and others	۷.	Arab Republic of Egypt
131.	ARB/16/11	Société Resort Company Invest Abidjan, Stanislas Citerici and Gérard Bot Beograd	v.	Côte d'Ivoire
132.	ARB/16/15	AngloGold Ashanti (Ghana) Limited	v.	Republic of Ghana
133.	ARB/16/32	Thomas Gosling and others	٧.	Republic of Mauritius
134.	ARB/16/37	LP Egypt Holdings I, LLC, Fund III Egypt, LLC and OMLP Egypt Holdings I, LLC	V.	Arab Republic of Egypt
135.	ARB/17/1	Ortiz Construcciones y Proyectos S.A.	۷.	People's Democratic Republic of Algeria