

# THE ICSID CASELOAD – STATISTICS (ISSUE 2017-1)



### **The ICSID Caseload – Statistics**

(Issue 2017-1)

This issue of the *ICSID Caseload* – *Statistics* updates the profile of the ICSID caseload, historically and for the calendar year 2016. It is based on cases registered or administered by ICSID as of December 31, 2016.

As in the previous issues, this document illustrates: the number of cases registered under the ICSID Convention and Additional Facility Rules; the number of other cases administered by the ICSID Secretariat; the basis of consent to ICSID jurisdiction invoked in registered arbitration and conciliation cases; the geographic distribution of ICSID cases by the State party to the dispute, and the economic sectors involved in ICSID disputes. It also contains data on outcomes in ICSID arbitration and conciliation proceedings, including further information on disputes decided by arbitral tribunals, data on discontinued ICSID arbitration proceedings, and outcomes to date in annulment proceedings under the ICSID Convention. The nationalities and geographic origins of arbitrators, conciliators and *ad hoc* committee members appointed in ICSID cases are also featured.

The Secretariat will continue to publish the *ICSID Caseload – Statistics* on a bi-annual basis, and welcomes any comments or suggestions by email at <u>ICSIDsecretariat@worldbank.org</u>.



#### .

	TABLE OF CONTENTS <sup>1</sup>				
	PART I - ALL CASES REGISTERED AND ADMINISTERED BY ICSID				
1.	Map of the ICSID Contracting States and Other Signatories to the ICSID Convention as of December 31, 2016	6			
2.	Cases Registered by ICSID Chart 1: Total Number of ICSID Cases Registered, by Calendar Year Chart 2: Number of Cases Registered under the ICSID Convention and Additional Facility Rules, by Calendar Year Chart 3: Type of Cases Registered under the ICSID Convention and Additional Facility Rules	<b>7</b> 7 8 8			
3.	Non-ICSID Cases Administered by the ICSID Secretariat Chart 4: Number of Non-ICSID Cases Administered by the ICSID Secretariat over the Past Ten Fiscal Years <sup>2</sup>	<b>9</b> 9			
4.	Basis of Consent Invoked to Establish ICSID Jurisdiction in Registered ICSID Cases Chart 5: Basis of Consent Invoked to Establish ICSID Jurisdiction in Cases Registered under the ICSID Convention and Additional Facility Rules	<b>10</b> 10			
5.	Geographic Distribution of All ICSID Cases, by State Party Involved Chart 6: Geographic Distribution of All Cases Registered under the ICSID Convention and Additional Facility Rules, by State Party Involved	11 11			
6.	Distribution of All ICSID Cases by Economic Sector Chart 7: Distribution of All Cases Registered under the ICSID Convention and Additional Facility Rules, by Economic Sector	<b>12</b> 12			
7.	Chart 8: Arbitration Proceedings under the ICSID Convention and Additional Facility Rules – Outcomes Chart 8a: Arbitration Proceedings under the ICSID Convention and Additional Facility Rules – Tribunal Rulings, Settlement &	<b>13</b> 13			
	Discontinuances Chart 8b: Disputes Decided by Arbitral Tribunals under the ICSID Convention and Additional Facility Rules – Findings Chart 8c: Disputes Settled or Proceedings Otherwise Discontinued under the ICSID Convention and Additional Facility Rules – Basis Chart 9: Conciliation Proceedings under the ICSID Convention and Additional Facility Rules – Outcomes Chart 10: Conciliation Proceedings under the ICSID Convention and Additional Facility Rules – Commission Reports	14 14 16 17 17			
8.	Annulment Proceedings under the ICSID Convention – Outcomes Chart 11: Awards Rendered and Outcomes in Annulment Proceedings under the ICSID Convention, by Decade	<b>18</b> 18			
9.	Arbitrators, Conciliators and <i>ad hoc</i> Committee Members Appointed in ICSID Cases Chart 12: Arbitrators, Conciliators and <i>ad hoc</i> Committee Members Appointed in Cases Registered under the ICSID Convention and Additional Facility Rules – Distribution of Appointments by Geographic Region Chart 13: Arbitrators, Conciliators and <i>ad hoc</i> Committee Members Appointed in Cases Registered under the ICSID Convention and Additional Facility Rules – Distribution of Appointments by ICSID and by the Parties (or Party-appointed Arbitrators) by Geographic Region Chart 14: State of Nationality of Arbitrators, Conciliators and <i>ad hoc</i> Committee Members Appointed in Cases Registered under the ICSID	19			

**Convention and Additional Facility Rules** 

<sup>&</sup>lt;sup>1</sup> The data is based on ICSID statistics as of December 31, 2016.

 $<sup>^{\</sup>rm 2}$  The ICSID Fiscal Year covers the period July 1 to June 30.



#### PART II - CASES REGISTERED AND ADMINISTERED BY ICSID IN 2016

1.	New Cases Registered by ICSID in 2016 Chart 1: Number of New Cases Registered under the ICSID Convention and Additional Facility Rules in 2016	<b>23</b> 23
2.	Non-ICSID Cases Administered by the ICSID Secretariat in 2016	23
	Chart 2: Number of Non-ICSID Cases Administered by the ICSID Secretariat in 2016	23
3.	Chart 3: Basis of Consent Invoked to Establish ICSID Jurisdiction in New Cases Registered in 2016 under the ICSID	24
	Convention and Additional Facility Rules	24
4.	Geographic Distribution of New ICSID Cases Registered in 2016, by State Party Involved	25
	Chart 4: Geographic Distribution of New Cases Registered in 2016 under the ICSID Convention and Additional Facility Rules,	
	by State Party Involved	25
	Chart 5: Geographic Distribution of New Cases Registered in 2016 under the ICSID Convention and Additional Facility Rules,	
	by State Party Involved – Further Details	26
5.	Distribution of New ICSID Cases Registered in 2016, by Economic Sector	27
	Chart 6: Distribution of New Cases Registered in 2016 under the ICSID Convention and Additional Facility Rules, by Economic	
	Sector	27
6.	ICSID Arbitration Proceedings Concluded in 2016 – Outcomes	28
	Chart 7: Arbitration Proceedings under the ICSID Convention and Additional Facility Rules concluded in 2016 – Outcomes	28
	<b>Chart 7a</b> : Arbitration Proceedings under the ICSID Convention and Additional Facility Rules concluded in 2016 – Tribunal Rulings, Settlement & Discontinuances	29
	Chart 7b: Disputes Decided by Arbitral Tribunals under the ICSID Convention and Additional Facility Rules in 2016 – Findings	30
	Chart 7c: Disputes Settled or Proceedings Otherwise Discontinued under the ICSID Convention and Additional Facility Rules in 2016 –	
	Basis	31
7.	Arbitrators, Conciliators and ad hoc Committee Members Appointed in ICSID Cases in 2016	32
	Chart 8: Arbitrators, Conciliators and ad hoc Committee Members Appointed in 2016 in Cases Registered under the	
	ICSID Convention and Additional Facility Rules – Distribution of Appointments by Geographic Region	32
	Chart 9: Arbitrators, Conciliators and ad hoc Committee Members Appointed in 2016 in Cases Registered under the	
	ICSID Convention and Additional Facility Rules – Distribution of Appointments by ICSID and by the Parties	
	(or Party-appointed Arbitrators) by Geographic Region	33
	Chart 10: State of Nationality of Arbitrators, Conciliators and ad hoc Committee Members Appointed in 2016 in Cases	
	Registered under the ICSID Convention and Additional Facility Rules	34

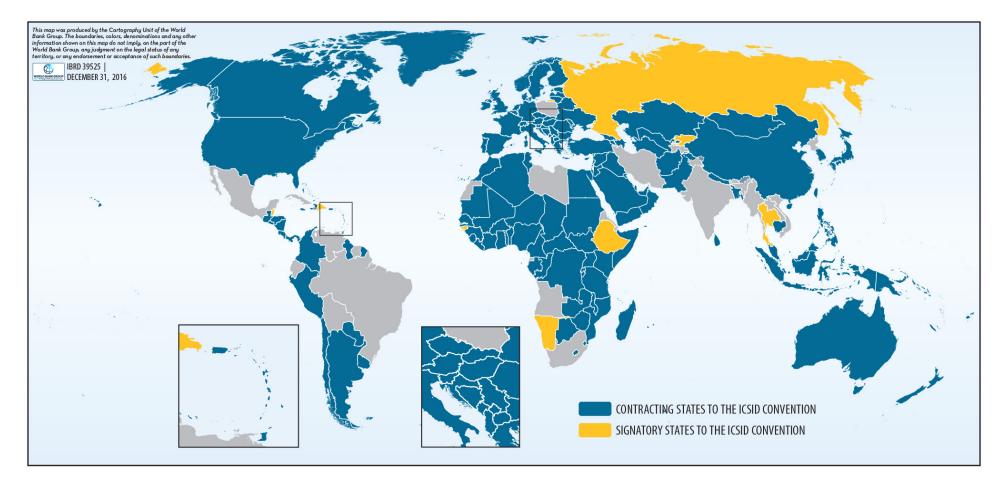


## **PART I**

# ALL CASES REGISTERED AND ADMINISTERED BY ICSID



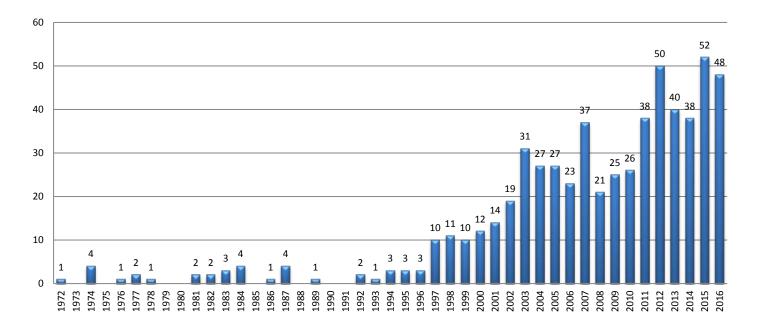
1. Map of the ICSID Contracting States and Other Signatories to the ICSID Convention as of December 31, 2016





#### 2. Cases Registered by ICSID

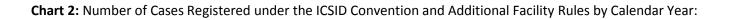
Chart 1: Total Number of ICSID Cases Registered, by Calendar Year:



Cases Registered under the ICSID Convention and Additional Facility Rules

As of December 31, 2016, ICSID had registered 597 cases under the ICSID Convention and Additional Facility Rules.





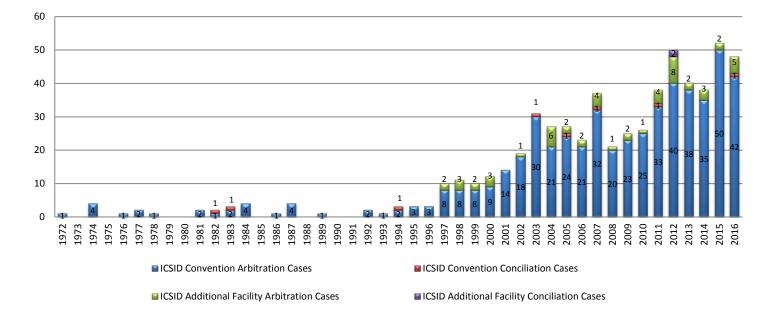
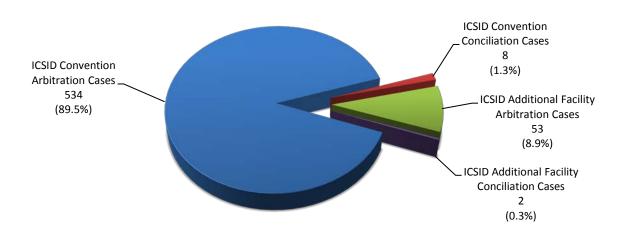


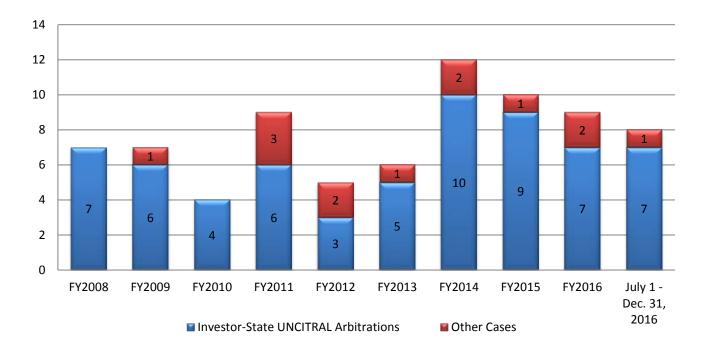
Chart 3: Type of Cases Registered under the ICSID Convention and Additional Facility Rules:





#### 3. Non-ICSID Cases Administered by the ICSID Secretariat

Chart 4: Number of Non-ICSID Cases Administered by the ICSID Secretariat over the Past Ten Fiscal Years:



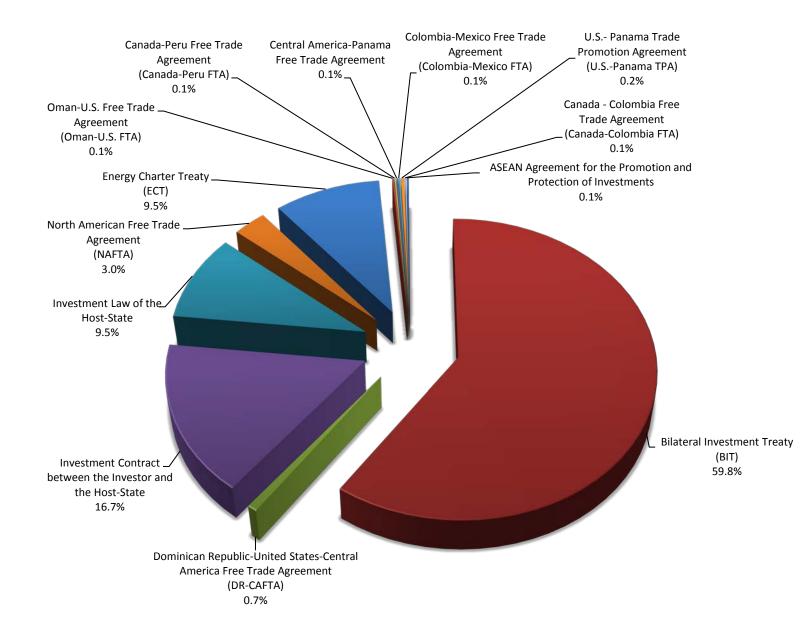
The ICSID Secretariat offers various levels of administrative and organizational support for non-ICSID dispute settlement in State-State or investor-State proceedings. Among the State-State cases administered in the past decade are the *Southern Bluefin Tuna* case (Australia and New Zealand v. Japan), an expert determination proceeding under the Indus Waters Treaty of 1960, and an arbitration under the Softwood Lumber Agreement of 2006 (United States v. Canada).

The Centre also frequently provides administrative assistance to investor-State arbitrations under the UNCITRAL Rules or other *ad hoc* dispute settlement provisions. The Centre's services in these proceedings range from support with the organization of hearings to administrative services comparable to those provided in ICSID cases. The Secretariat also acts as appointing authority, and decides proposals for disqualification of arbitrators, upon request. In addition to administering UNCITRAL arbitrations, ICSID has also assisted with the organization of hearings in arbitration proceedings conducted under the auspices of the ICC, LCIA, PCA, and other institutions.



#### 4. Basis of Consent Invoked to Establish ICSID Jurisdiction in Registered ICSID Cases

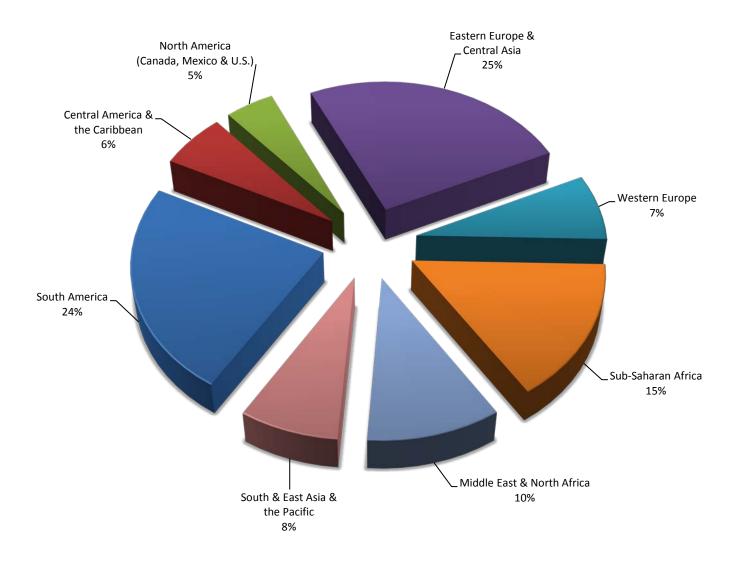
**Chart 5**: Basis of Consent Invoked to Establish ICSID Jurisdiction in Cases Registered under the ICSID Convention and Additional Facility Rules:





#### 5. Geographic Distribution of All ICSID Cases, by State Party Involved

**Chart 6:** Geographic Distribution of All Cases Registered under the ICSID Convention and Additional Facility Rules, by State Party Involved\*:

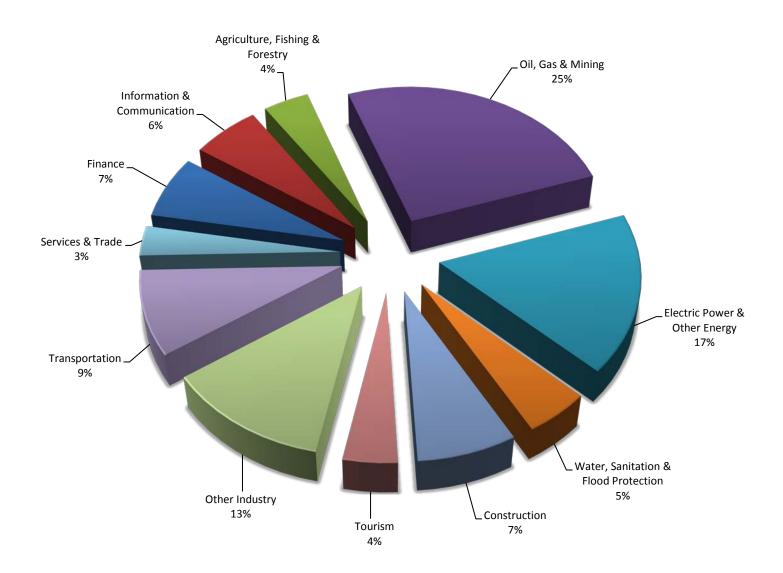


\* The classification of the geographic regions above is based on the World Bank's regional system, available at http://web.worldbank.org/WBSITE/EXTERNAL/COUNTRIES/0,,pagePK:180619~theSitePK:136917,00.html, and also includes World Bank donor countries.



#### 6. Distribution of All ICSID Cases by Economic Sector

**Chart 7:** Distribution of All Cases Registered under the ICSID Convention and Additional Facility Rules, by Economic Sector\*:

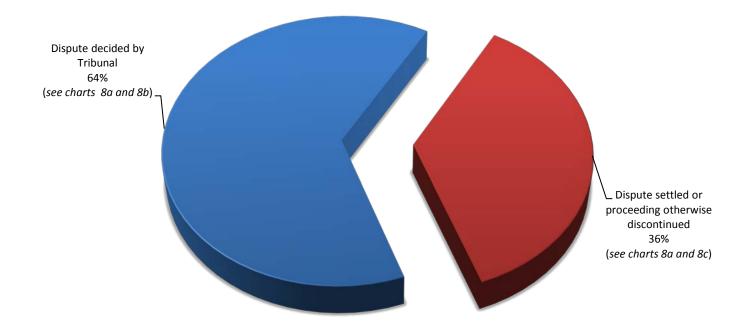


\* This sector classification is based on the World Bank's sector codes, available at http://siteresources.worldbank.org/PROJECTS/Resources/SectorCodesLists.pdf.



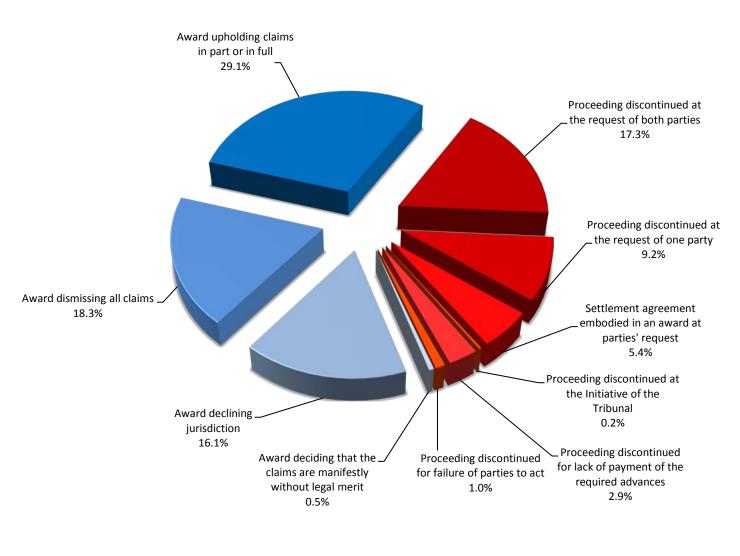
#### 7. ICSID Arbitration and Conciliation Proceedings – Outcomes

Chart 8: Arbitration Proceedings under the ICSID Convention and Additional Facility Rules – Outcomes:





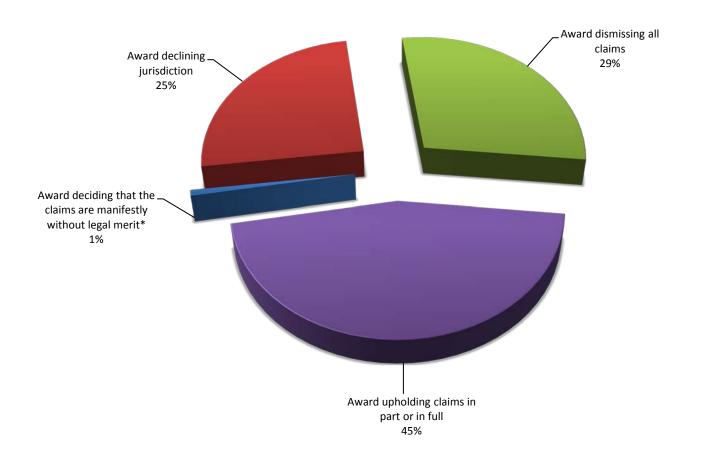
**Chart 8a:** Arbitration Proceedings under the ICSID Convention and Additional Facility Rules – Tribunal Rulings, Settlement & Discontinuances:



- Dispute decided by Tribunal (64%)
- Dispute settled or proceeding otherwise discontinued (36%)



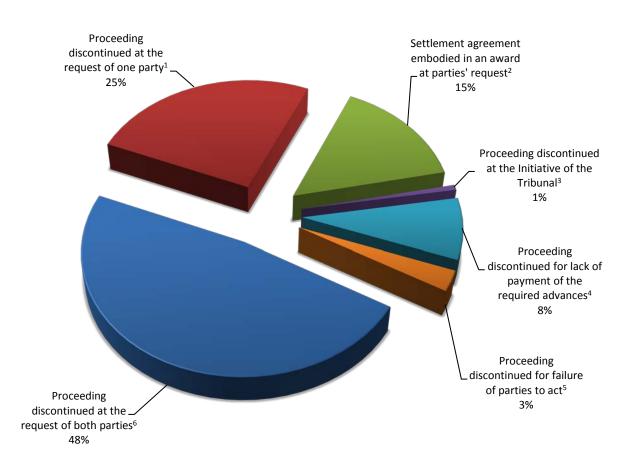
Cart 8b: Disputes Decided by Arbitral Tribunals under the ICSID Convention and Additional Facility Rules – Findings:



\* Pursuant to ICSID Arbitration Rule 41(5) and Article 45(6) of the Arbitration (Additional Facility) Rules, as adopted by the ICSID Administrative Council in 2006, a party may, at an early stage of the proceeding, file an objection that a claim is manifestly without merit. If the Tribunal decides that the claims are manifestly without legal merit, it shall render an award to that effect.



**Chart 8c:** Disputes Settled or Proceedings Otherwise Discontinued under the ICSID Convention and Additional Facility Rules – Basis:



<sup>1</sup> ICSID Arbitration Rule 44. No case concluded to date on the basis of Arbitration (Additional Facility) Rule 50.

- <sup>3</sup> In accordance with Article 44 of the ICSID Convention.
- <sup>4</sup> ICSID Administrative & Financial Regulation 14(3)(d).
- <sup>5</sup> ICSID Arbitration Rule 45 and Arbitration (Additional Facility) Rule 51.
- <sup>6</sup> ICSID Arbitration Rule 43(1) and Arbitration (Additional Facility) Rule 49(1).

<sup>&</sup>lt;sup>2</sup> ICSID Arbitration Rule 43(2) and Arbitration (Additional Facility) Rule 49(2).



Chart 9: Conciliation Proceedings under the ICSID Convention and Additional Facility Rules – Outcomes:


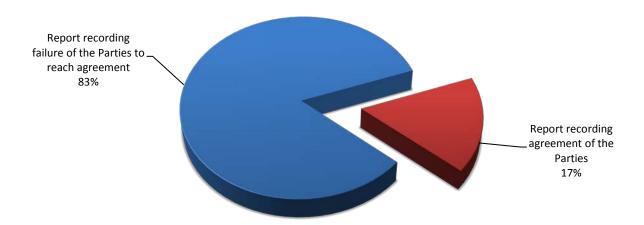


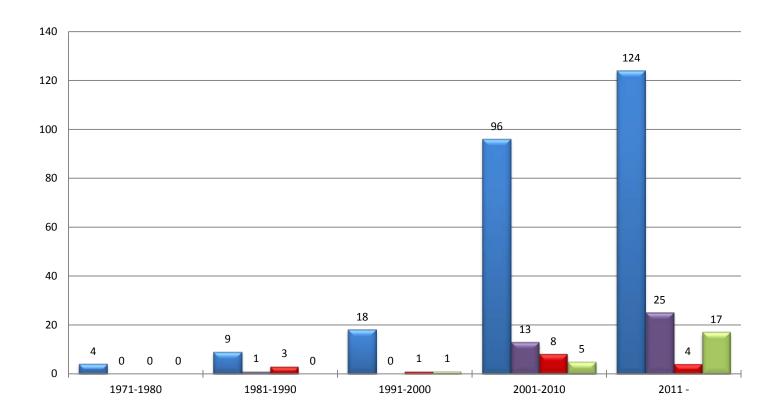
Chart 10: Conciliation Proceedings under the ICSID Convention and Additional Facility Rules – Commission Reports:





#### 8. Annulment Proceedings under the ICSID Convention – Outcomes

Chart 11: Awards Rendered and Outcomes in Annulment Proceedings under the ICSID Convention, by Decade:



Number of Convention awards rendered

Number of decisions rejecting the application for annulment

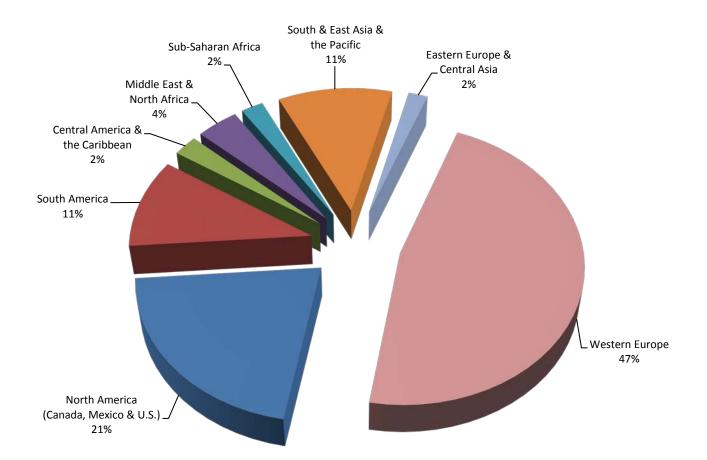
Number of decisions annulling the award in part or in full

Number of annulment proceedings discontinued



#### 9. Arbitrators, Conciliators and ad hoc Committee Members Appointed in ICSID Cases

**Chart 12:** Arbitrators, Conciliators and *ad hoc* Committee Members Appointed in Cases Registered under the ICSID Convention and Additional Facility Rules – Distribution of Appointments by Geographic Region\*:

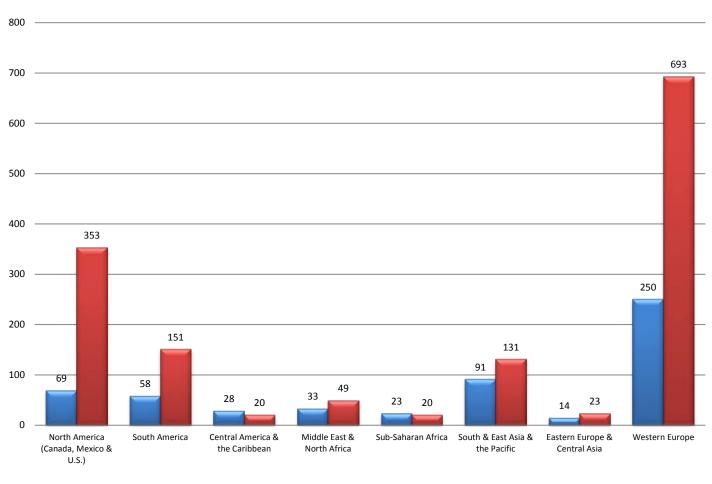


\* The classification of the geographic regions above is based on the World Bank's regional system, available at

http://web.worldbank.org/WBSITE/EXTERNAL/COUNTRIES/0,,pagePK:180619~theSitePK:136917,00.html, and also includes World Bank donor countries. The chart reflects appointments made to Tribunals and *ad hoc* Committees constituted until December 31, 2016.



**Chart 13:** Arbitrators, Conciliators and *ad hoc* Committee Members Appointed in Cases Registered under the ICSID Convention and Additional Facility Rules – Distribution of Appointments by ICSID and by the Parties (or Party-appointed Arbitrators) by Geographic Region\*:

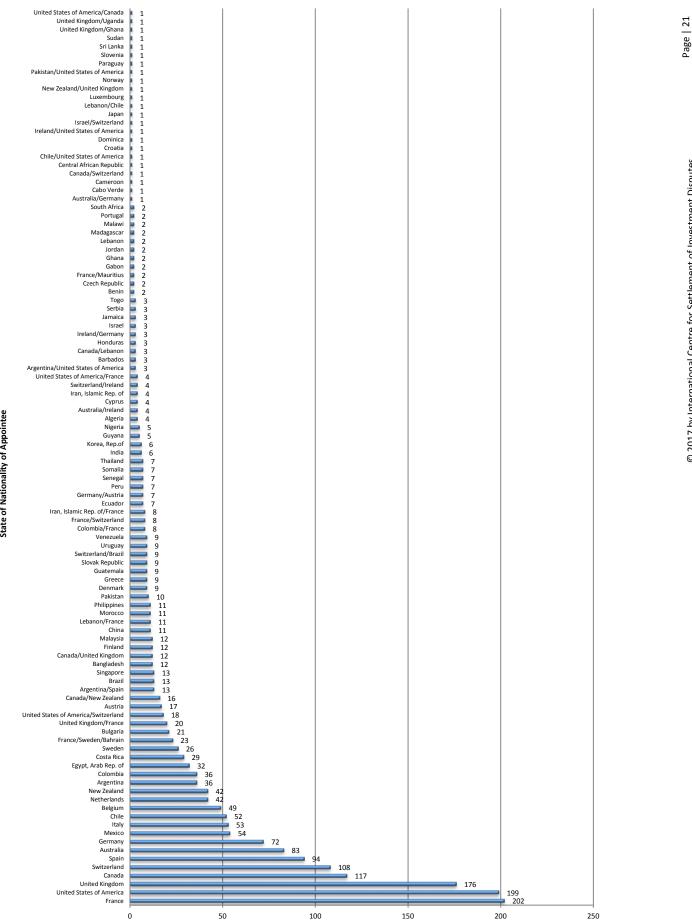


Appointments by ICSID Appointments by the Parties (or Party-appointed Arbitrators)

 $\ensuremath{^*}$  The geographical classification is based on the World Bank's regions as set forth at

http://web.worldbank.org/WBSITE/EXTERNAL/COUNTRIES/0,,pagePK:180619~theSitePK:136917,00.html, and also includes World Bank donor countries. The chart reflects appointments made to Tribunals and *ad hoc* Committees constituted until December 31, 2016.

Chart 14: State of Nationality of Arbitrators, Conciliators and ad hoc Committee Members Appointed in Cases Registered under the ICSID Convention and Additional Facility Rules:



Content may be reproduced for educational use with acknowledgement. © 2017 by International Centre for Settlement of Investment Disputes.

State of Nationality of Appointee



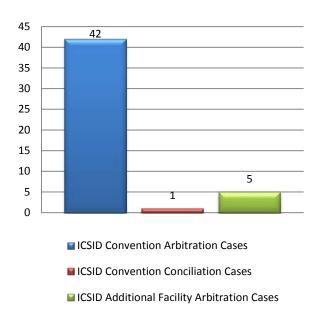
### **PART II**

### CASES REGISTERED AND ADMINISTERED BY ICSID IN 2016



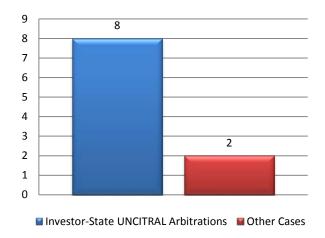
#### 1. New Cases Registered by ICSID in 2016

Chart 1: Number of New Cases Registered under the ICSID Convention and Additional Facility Rules in 2016:



#### 2. Non-ICSID Cases Administered by the ICSID Secretariat in 2016

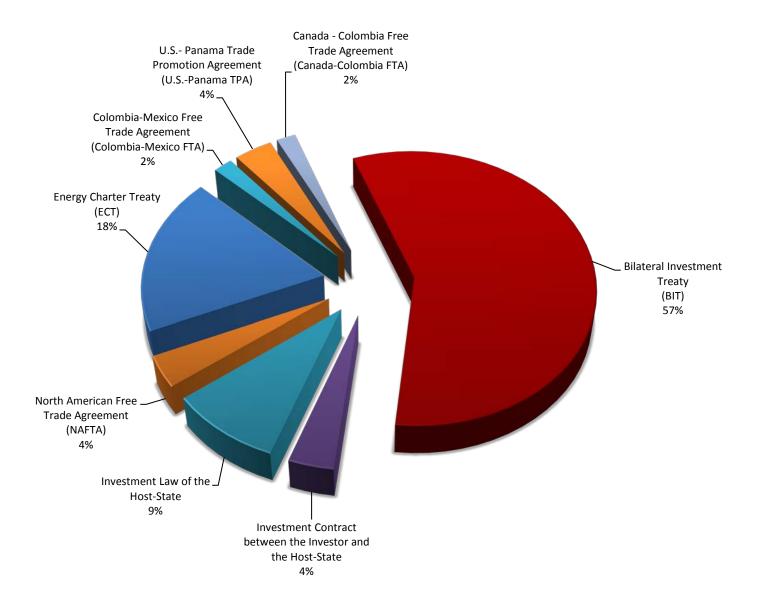
Chart 2: Number of Non-ICSID Cases Administered by the ICSID Secretariat in 2016:





### 3. Basis of Consent Invoked to Establish ICSID Jurisdiction in New Cases Registered in 2016

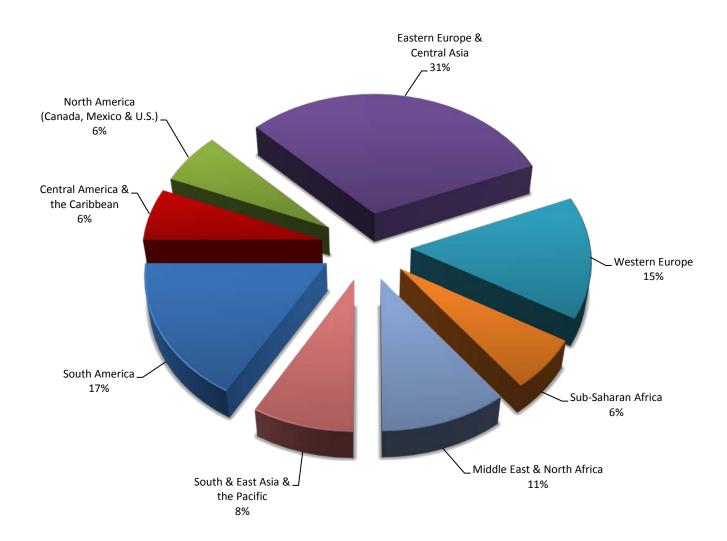
**Chart 3:** Basis of Consent Invoked to Establish ICSID Jurisdiction in New Cases Registered in 2016 under the ICSID Convention and Additional Facility Rules:





#### 4. Geographic Distribution of New ICSID Cases Registered in 2016, by State Party Involved

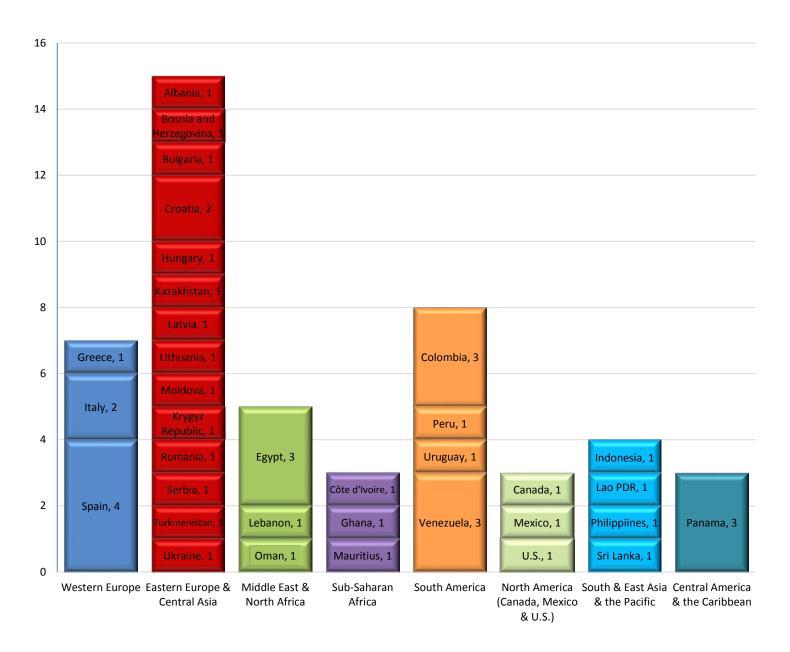
**Chart 4:** Geographic Distribution of New Cases Registered in 2016 under the ICSID Convention and Additional Facility Rules, by State Party Involved\*:



\* The classification of the geographic regions above is based on the World Bank's regional system, available at http://web.worldbank.org/WBSITE/EXTERNAL/COUNTRIES/0,,pagePK:180619~theSitePK:136917,00.html, and also includes World Bank donor countries.



**Chart 5:** Geographic Distribution of New Cases Registered in 2016 under the ICSID Convention and Additional Facility Rules, by State Party Involved – Further Details\*:



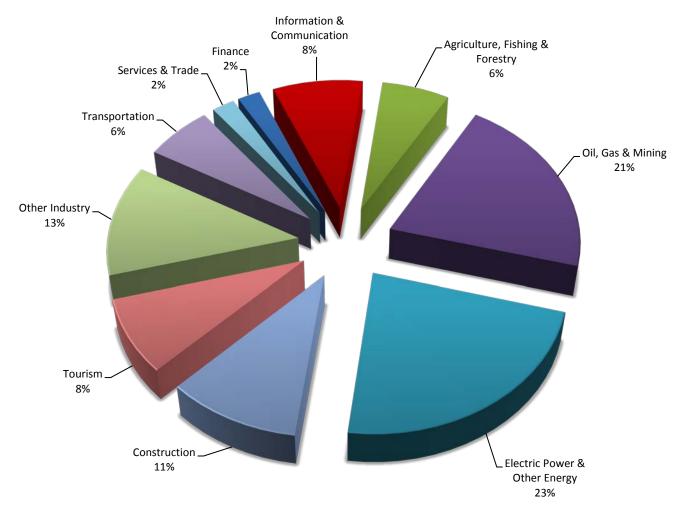
\* The classification of the geographic regions above is based on the World Bank's regional system, available at

http://web.worldbank.org/WBSITE/EXTERNAL/COUNTRIES/0,,pagePK:180619~theSitePK:136917,00.html, and also includes World Bank donor countries.



#### 5. Distribution of New ICSID Cases Registered in 2016, by Economic Sector

**Chart 6:** Distribution of New Cases Registered in 2016 under the ICSID Convention and Additional Facility Rules, by Economic Sector\*:

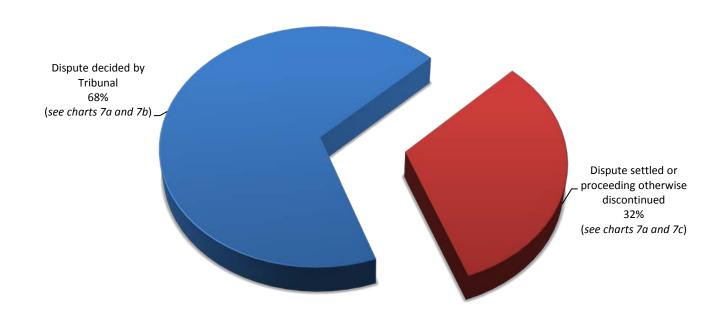


\* The sector classification is based on the World Bank's sector codes, available at http://siteresources.worldbank.org/PROJECTS/Resources/SectorCodesLists.pdf.



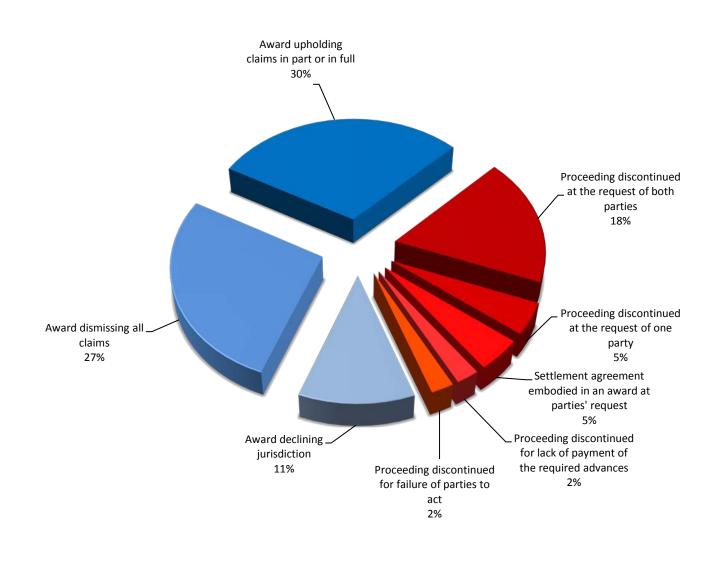
#### 6. ICSID Arbitration Proceedings Concluded in 2016 – Outcomes

Chart 7: Arbitration Proceedings under the ICSID Convention and Additional Facility Rules concluded in 2016 – Outcomes:





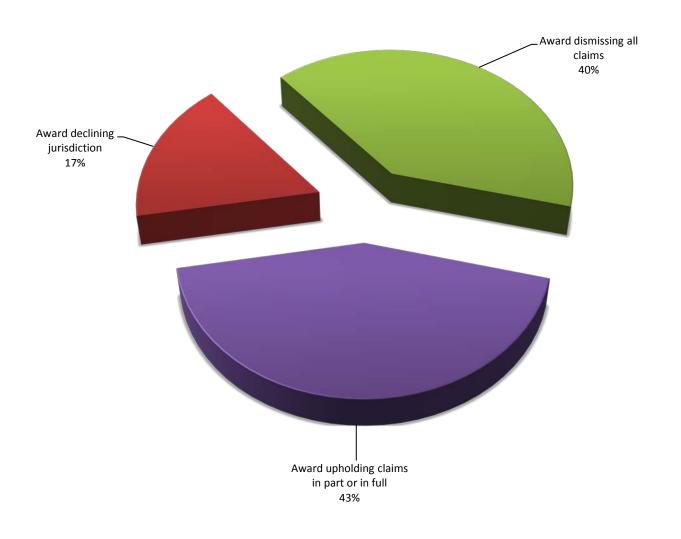
**Chart 7a:** Disputes Decided by Arbitral Tribunals under the ICSID Convention and Additional Facility Rules in 2016 – Tribunal Rulings, Settlement & Discontinuances:



- Dispute decided by Tribunal (68%)
- Dispute settled or proceeding otherwise discontinued (32%)

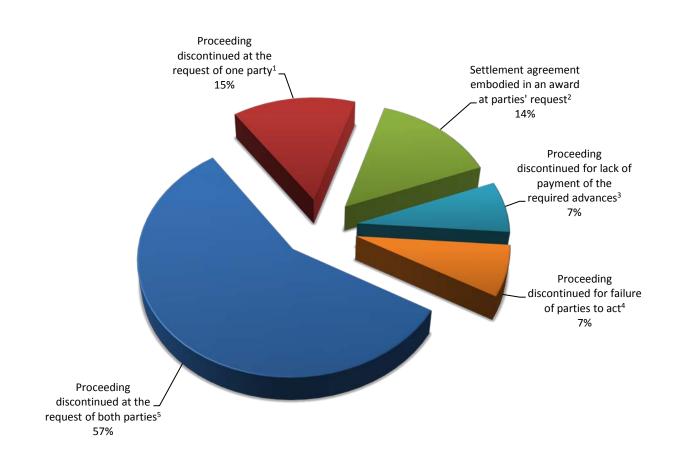


**Chart 7b:** Disputes Decided by Arbitral Tribunals under the ICSID Convention and Additional Facility Rules in 2016 – Findings:





**Chart 7c:** Disputes Settled or Proceedings Otherwise Discontinued under the ICSID Convention and Additional Facility Rules in 2016 – Basis:



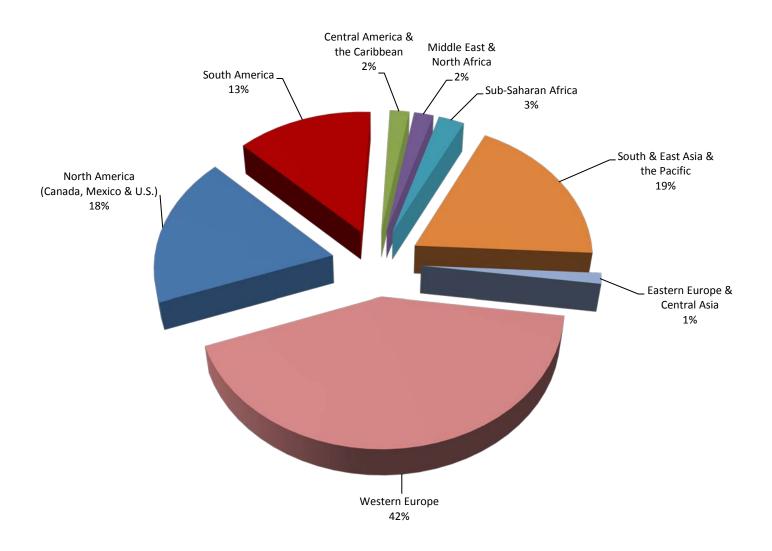
<sup>1</sup> ICSID Arbitration Rule 44. No case concluded on the basis of Arbitration (Additional Facility) Rule 50.

- <sup>2</sup> ICSID Arbitration Rule 43(2). No case concluded on the basis of Arbitration (Additional Facility) Rule 49(2).
- <sup>3</sup> ICSID Administrative and Financial Regulations 14(3)(d).
- <sup>4</sup> ICSID Arbitration Rule 45. No case concluded on the bais of rbitration (Additional Facility) Rule 51.
- <sup>5</sup> ICSID Arbitration Rule 43(1). No case concluded on the basis of Arbitration (Additional Facility) Rule 49(1).



### 7. Arbitrators, Conciliators and *ad hoc* Committee Members Appointed in ICSID Cases in 2016

**Chart 8:** Arbitrators, Conciliators and *ad hoc* Committee Members Appointed in 2016 in Cases Registered under the ICSID Convention and Additional Facility Rules – Distribution of Appointments by Geographic Region\*:

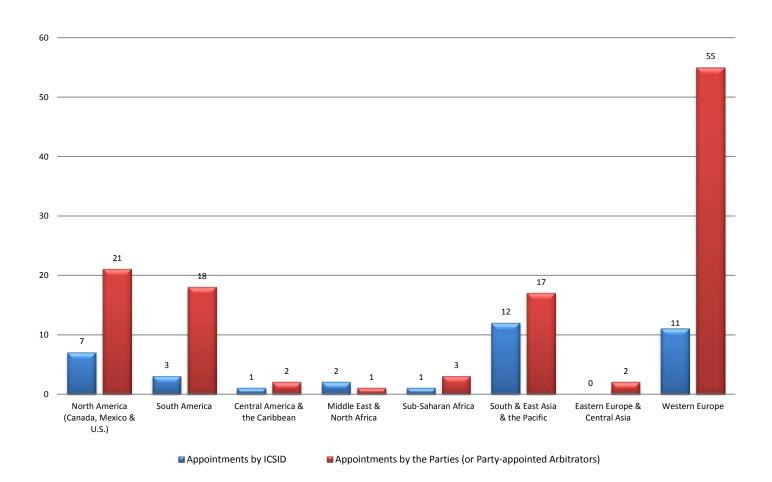


\* The classification of the geographic regions above is based on the World Bank's regional system, available at

http://web.worldbank.org/WBSITE/EXTERNAL/COUNTRIES/0,,pagePK:180619~theSitePK:136917,00.html, and also includes World Bank donor countries. The chart reflects appointments made to Tribunals and *ad hoc* Committees constituted in 2016.



**Chart 9**: Arbitrators, Conciliators and *ad hoc* Committee Members Appointed in 2016 in Cases Registered under the ICSID Convention and Additional Facility Rules – Distribution of Appointments by ICSID and by the Parties (or Party-appointed Arbitrators) by Geographic Region\*:



\* The classification of the geographic regions above is based on the World Bank's regional system, available at

http://web.worldbank.org/WBSITE/EXTERNAL/COUNTRIES/0,,pagePK:180619~theSitePK:136917,00.html, and also includes World Bank donor countries. The chart reflects appointments made to Tribunals and *ad hoc* Committees constituted in 2016.



**Chart 10:** State of Nationality of Arbitrators, Conciliators and *ad hoc* Committee Members Appointed in 2016 in Cases Registered under the ICSID Convention and Additional Facility Rules:

