

THE ICSID CASELOAD – STATISTICS (ISSUE 2013-2)



The ICSID Caseload – Statistics

(Issue 2013-2)

This issue of the *ICSID Caseload* – *Statistics* updates the profile of the ICSID caseload, historically and for the Centre's fiscal year 2013. It is based on cases registered or administered by ICSID as of June 30, 2013.

As in the previous issues, this document illustrates: the number of cases registered under the ICSID Convention and Additional Facility Rules; the number of other cases administered by the ICSID Secretariat; the basis of consent to ICSID jurisdiction invoked in registered arbitration and conciliation cases; the geographic distribution of ICSID cases by the State party to the dispute, and the economic sectors involved in ICSID disputes. It also contains data on outcomes in ICSID arbitration and conciliation proceedings, including further information on disputes decided by arbitral tribunals, data on discontinued ICSID arbitration proceedings, and outcomes to date in annulment proceedings under the ICSID Convention. The nationalities and geographic origins of arbitrators, conciliators and *ad hoc* committee members appointed in ICSID cases are also featured.

The Secretariat will continue to publish the *ICSID Caseload – Statistics* on a bi-annual basis, and welcomes any comments or suggestions by email at <u>ICSIDsecretariat@worldbank.org</u>.



TABLE OF CONTENTS¹

	PART I - ALL CASES REGISTERED AND ADMINISTERED BY ICSID	
1.	Map of the ICSID Contracting States and Other Signatories to the ICSID Convention as of June 30, 2013	6
2.	Cases Registered by ICSID Chart 1: Total Number of ICSID Cases Registered by Calendar Year Chart 2: Number of Cases Registered under the ICSID Convention and Additional Facility Rules by Calendar Year Chart 3: Type of Cases Registered under the ICSID Convention and Additional Facility Rules	7 7 8 8
3.	Non-ICSID Cases Administered by the ICSID Secretariat Chart 4: Number of Non-ICSID Cases Administered by the ICSID Secretariat over the Past Ten Fiscal Years ²	9 9
4.	Basis of Consent Invoked to Establish ICSID Jurisdiction in Registered ICSID Cases Chart 5: Basis of Consent Invoked to Establish ICSID Jurisdiction in Cases Registered under the ICSID Convention and Additional Facility Rules	10 10
5.	Geographic Distribution of All ICSID Cases by State Party Involved	11
Cł	nart 6: Geographic Distribution of All Cases Registered under the ICSID Convention and Additional Facility Rules by State Party Involved	11
6.	Distribution of All ICSID Cases by Economic Sector Chart 7: Distribution of All Cases Registered under the ICSID Convention and Additional Facility Rules by Economic Sector	12 12
7.	ICSID Arbitration and Conciliation Proceedings – Outcomes Chart 8: Arbitration Proceedings under the ICSID Convention and Additional Facility Rules – Outcomes Chart 8a: Disputes Decided by Arbitral Tribunals under the ICSID Convention and Additional Facility Rules – Findings Chart 8b: Disputes Settled or Proceedings Otherwise Discontinued under the ICSID Convention and Additional Facility Rules – Basis Chart 9: Conciliation Proceedings under the ICSID Convention – Outcomes Chart 10: Conciliation Proceedings under the ICSID Convention – Commission Reports	13 13 14 15 16 16
8.	Annulment Proceedings under the ICSID Convention – Outcomes Chart 11: Awards Rendered and Outcomes in Annulment Proceedings under the ICSID Convention, by Decade	17 17
9.	 Chart 12: Arbitrators, Conciliators and <i>ad hoc</i> Committee Members Appointed in Cases Registered under the ICSID Convention and Additional Facility Rules – Distribution of Appointments by Geographic Region Chart 13: Arbitrators, Conciliators and <i>ad hoc</i> Committee Members Appointed in Cases Registered under the ICSID Convention and Additional Facility Rules – Distribution of Appointments by ICSID and by the Parties (or Party-appointed Arbitrators) by 	18 18
	Geographic Region Chart 14: State of Nationality of Arbitrators, Conciliators and <i>ad hoc</i> Committee Members Appointed in Cases Registered under the ICSID Convention and Additional Facility Rules	19 20

 $^{^{\}rm 1}$ The data is based on ICSID statistics as of June 30, 2013. $^{\rm 2}$ The ICSID Fiscal Year covers the period July 1 to June 30.



PART II - CASES REGISTERED AND ADMINISTERED BY ICSID IN FISCAL YEAR 2013 (FY2013)

1.	New Cases Registered by ICSID in FY2013	22
	Chart 1: Number of New Cases Registered under the ICSID Convention and Additional Facility Rules in FY2013	22
2.	Non-ICSID Cases Administered by the ICSID Secretariat in FY2013	22
	Chart 2: Number of Non-ICSID Cases Administered by the ICSID Secretariat in FY2013	22
3.	Basis of Consent Invoked to Establish ICSID Jurisdiction in New Cases Registered in FY2013	23
	Chart 3: Basis of Consent Invoked to Establish ICSID Jurisdiction in New Cases Registered in FY2013 under the ICSID	
	Convention and Additional Facility Rules	23
4.	Geographic Distribution of New ICSID Cases Registered in FY2013, by State Party Involved	24
	Chart 4: Geographic Distribution of New Cases Registered in FY2013 under the ICSID Convention and Additional Facility Rules,	
	by State Party Involved	24
	Chart 5: Geographic Distribution of New Cases Registered in FY2013 under the ICSID Convention and Additional Facility Rules,	
	by State Party Involved – Further Details	25
5.	Distribution of New ICSID Cases Registered in FY2013, by Economic Sector	26
	Chart 6: Distribution of New Cases Registered in FY2013 under the ICSID Convention and Additional Facility Rules, by Economic Sector	r 26
6.	ICSID Arbitration Proceedings Concluded in FY2013 – Outcomes	27
	Chart 7: Arbitration Proceedings under the ICSID Convention and Additional Facility Rules concluded in FY2013 – Outcomes	27
	Chart 7a: Disputes Decided by Arbitral Tribunals under the ICSID Convention and Additional Facility Rules in FY2013 – Findings	28
	Chart 7b: Disputes Settled or Proceedings Otherwise Discontinued under the ICSID Convention and Additional Facility Rules	
	in FY2013 – Basis	29
7.	Arbitrators, Conciliators and ad hoc Committee Members Appointed in ICSID Cases in FY2013	30
	Chart 8: Arbitrators, Conciliators and ad hoc Committee Members Appointed in FY2013 in Cases Registered under the	
	ICSID Convention and Additional Facility Rules – Distribution of Appointments by Geographic Region	30
	Chart 9: Arbitrators, Conciliators and ad hoc Committee Members Appointed in FY2013 in Cases Registered under the	
	ICSID Convention and Additional Facility Rules – Distribution of Appointments by ICSID and by the Parties	
	(or Party-appointed Arbitrators) by Geographic Region	31
	Chart 10: State of Nationality of Arbitrators, Conciliators and <i>ad hoc</i> Committee Members Appointed in FY2013 in Cases Registered	
	under the ICSID Convention and Additional Facility Rules	32

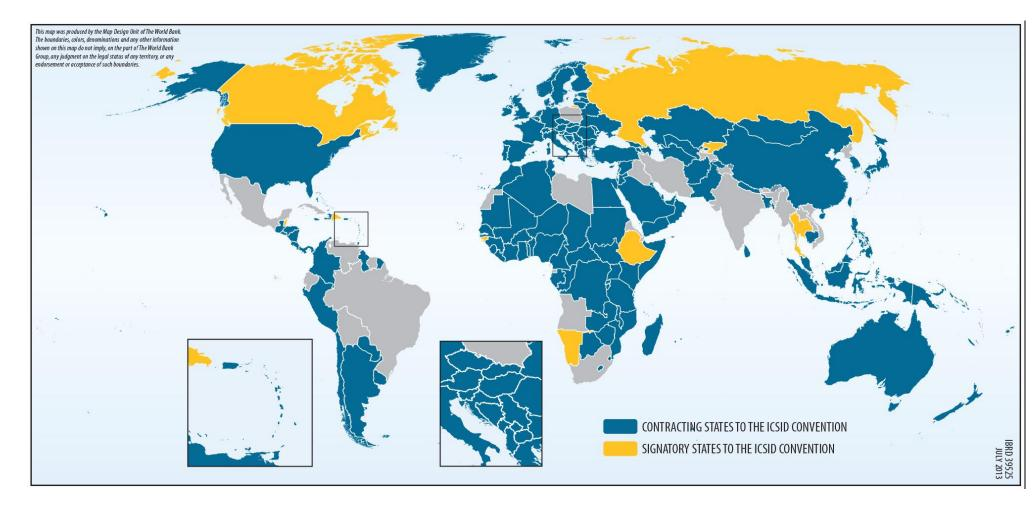


PART I

ALL CASES REGISTERED AND ADMINISTERED BY ICSID



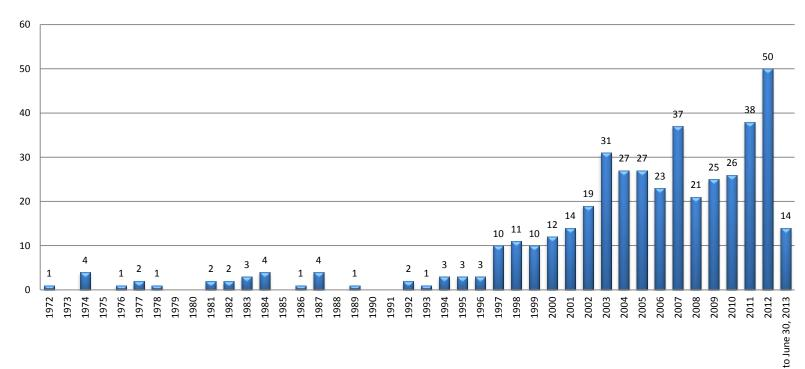
1. Map of the ICSID Contracting States and Other Signatories to the ICSID Convention as of June 30, 2013





2. Cases Registered by ICSID

Chart 1: Total Number of ICSID Cases Registered by Calendar Year:



Cases Registered under the ICSID Convention and Additional Facility Rules

As of June 30, 2013, ICSID had registered 433 cases under the ICSID Convention and Additional Facility Rules.



Chart 2: Number of Cases Registered under the ICSID Convention and Additional Facility Rules by Calendar Year:

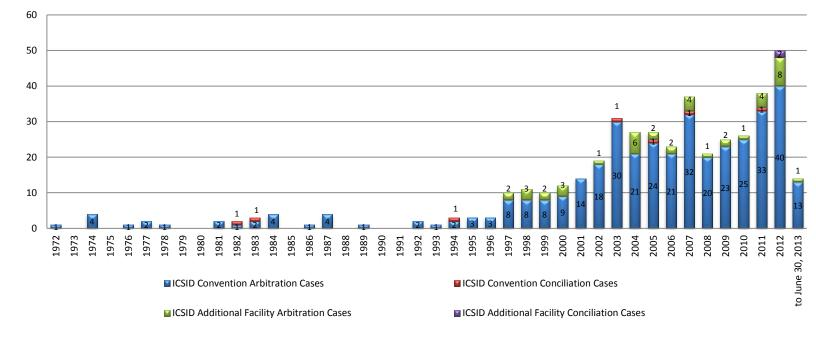
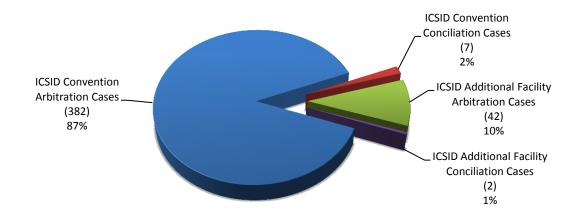


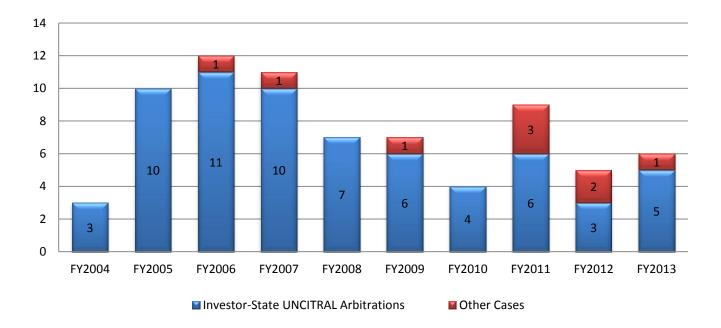
Chart 3: Type of Cases Registered under the ICSID Convention and Additional Facility Rules:





3. Non-ICSID Cases Administered by the ICSID Secretariat

Chart 4: Number of Non-ICSID Cases Administered by the ICSID Secretariat over the Past Ten Fiscal Years:



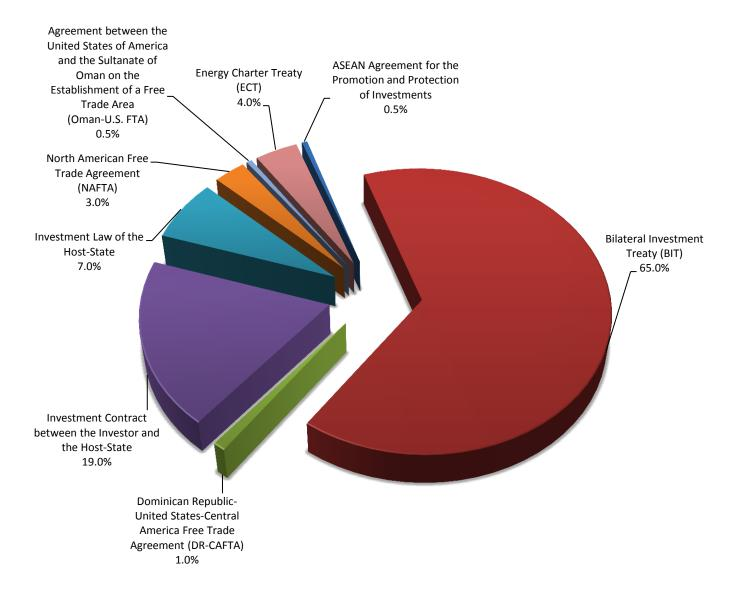
The ICSID Secretariat offers various levels of administrative and organizational support for non-ICSID dispute settlement in State-State or investor-State proceedings. Among the State-State cases administered in the past decade are the *Southern Bluefin Tuna* case (Australia and New Zealand v. Japan), an expert determination proceeding under the Indus Waters Treaty of 1960, and an arbitration under the Softwood Lumber Agreement of 2006 (United States v. Canada).

The Centre also frequently provides administrative assistance to investor-State arbitrations under the UNCITRAL Rules or other *ad hoc* dispute settlement provisions. The Centre's services in these proceedings range from support with the organization of hearings to administrative services comparable to those provided in ICSID cases. The Secretariat also acts as appointing authority, and decides proposals for disqualification of arbitrators, upon request. In addition to administering UNCITRAL arbitrations, ICSID has also assisted with the organization of hearings in arbitration proceedings conducted under the auspices of the ICC, LCIA, PCA, and other institutions.



4. Basis of Consent Invoked to Establish ICSID Jurisdiction in Registered ICSID Cases

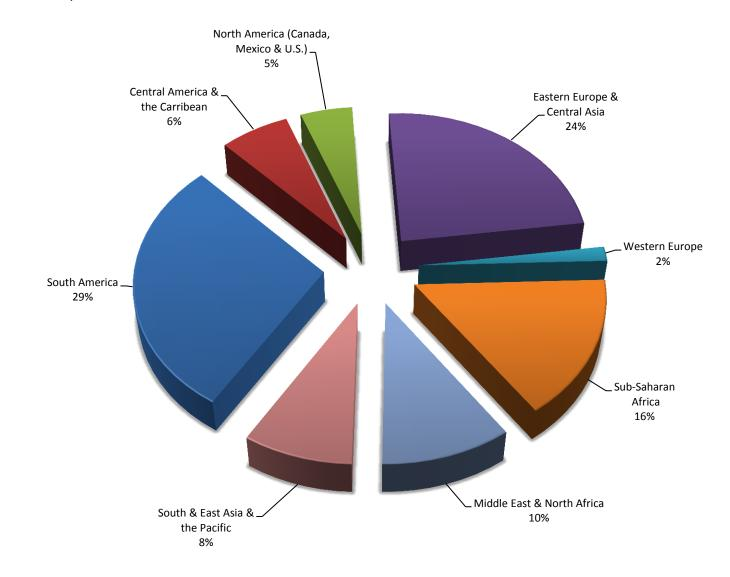
Chart 5: Basis of Consent Invoked to Establish ICSID Jurisdiction in Cases Registered under the ICSID Convention and Additional Facility Rules:





5. Geographic Distribution of All ICSID Cases by State Party Involved

Chart 6: Geographic Distribution of All Cases Registered under the ICSID Convention and Additional Facility Rules by State Party Involved*:

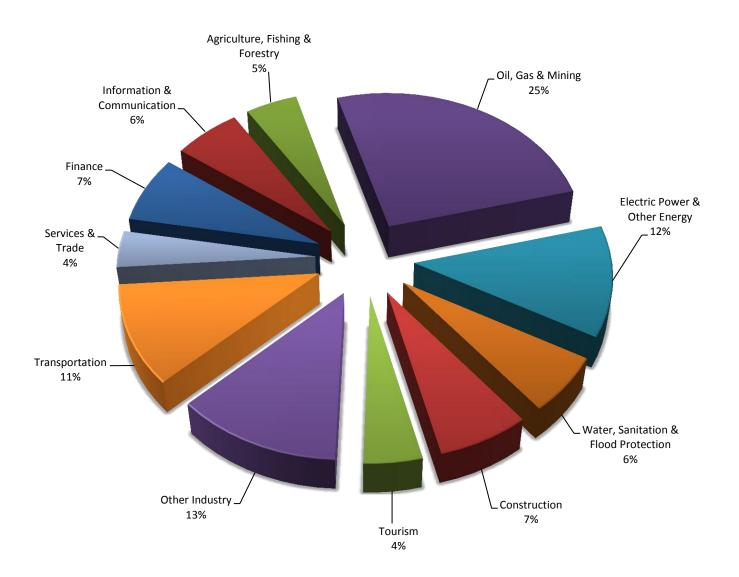


* The classification of the geographic regions above is based on the World Bank's regional system, available at http://web.worldbank.org/WBSITE/EXTERNAL/COUNTRIES/0,,pagePK:180619~theSitePK:136917,00.html, and also includes World Bank donor countries.



6. Distribution of All ICSID Cases by Economic Sector

Chart 7: Distribution of All Cases Registered under the ICSID Convention and Additional Facility Rules by Economic Sector*:



* This sector classification is based on the World Bank's sector codes, available at http://siteresources.worldbank.org/PROJECTS/Resources/SectorCodesLists.pdf.



7. ICSID Arbitration and Conciliation Proceedings – Outcomes

Chart 8: Arbitration Proceedings under the ICSID Convention and Additional Facility Rules – Outcomes:

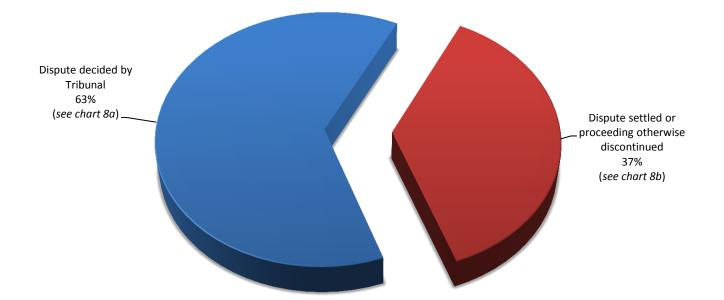
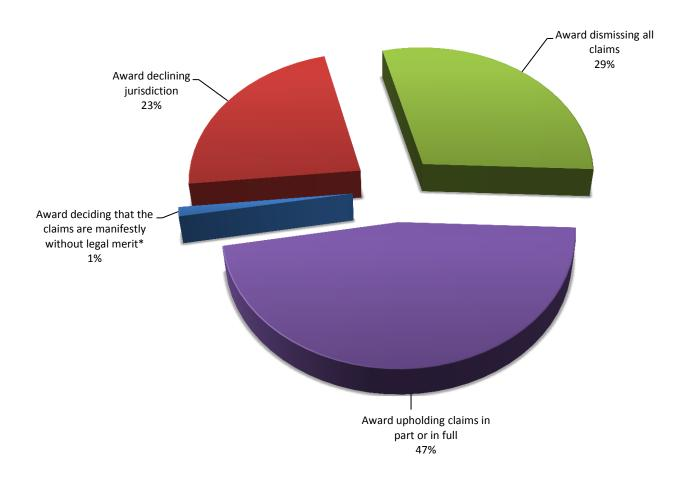




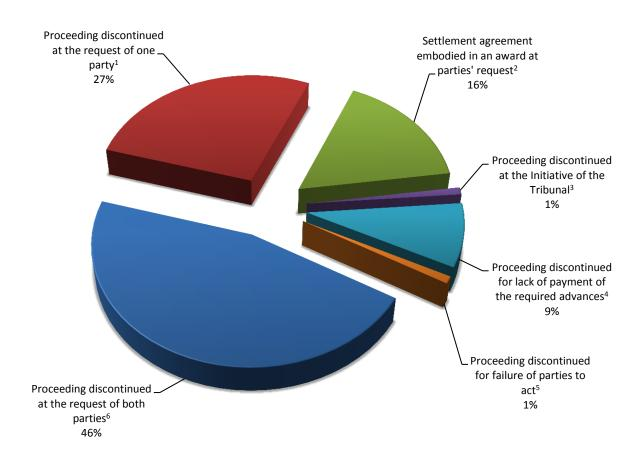
Chart 8a: Disputes Decided by Arbitral Tribunals under the ICSID Convention and Additional Facility Rules – Findings:



* Pursuant to ICSID Arbitration Rule 41(5) and Article 45(6) of the Arbitration (Additional Facility) Rules, as adopted by the ICSID Administrative Council in 2006, a party may, at an early stage of the proceeding, file an objection that a claim is manifestly without merit. If the Tribunal decides that the claims are manifestly without legal merit, it shall render an award to that effect.



Chart 8b: Disputes Settled or Proceedings Otherwise Discontinued under the ICSID Convention and Additional Facility Rules – Basis:



¹ICSID Arbitration Rule 44. No case concluded to date on the basis of Arbitration (Additional Facility) Rule 50.

- ² ICSID Arbitration Rule 43(2). No case concluded to date on the basis of Arbitration (Additional Facility) Rule 49(2).
- ³ In accordance with Article 44 of the ICSID Convention.
- ⁴ ICSID Administrative & Financial Regulation 14(3)(d).
- ⁵ ICSID Arbitration Rule 45. No case concluded to date on the basis of Arbitration (Additional Facility) Rule 51.
- ⁶ ICSID Arbitration Rule 43(1) and Arbitration (Additional Facility) Rule 49(1).



Chart 9: Conciliation Proceedings under the ICSID Convention – Outcomes:





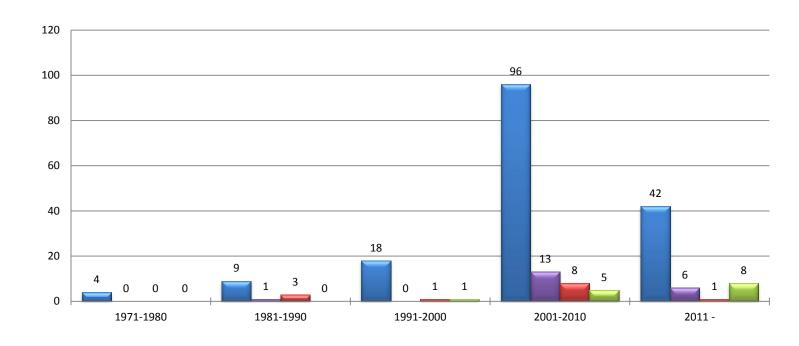
Chart 10: Conciliation Proceedings under the ICSID Convention – Commission Reports:





8. Annulment Proceedings under the ICSID Convention – Outcomes

Chart 11: Awards Rendered and Outcomes in Annulment Proceedings under the ICSID Convention, by Decade:



Number of Convention awards rendered

Number of decisions annulling the award in part or in full

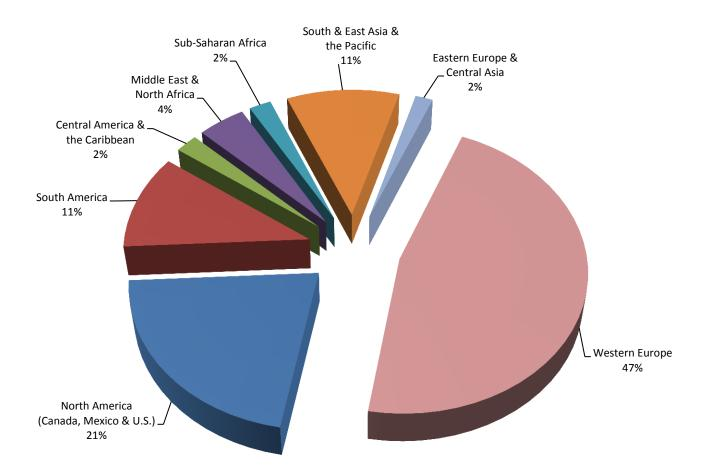
Number of decisions rejecting the application for annulment

Number of annulment proceedings discontinued



9. Arbitrators, Conciliators and ad hoc Committee Members Appointed in ICSID Cases

Chart 12: Arbitrators, Conciliators and *ad hoc* Committee Members Appointed in Cases Registered under the ICSID Convention and Additional Facility Rules – Distribution of Appointments by Geographic Region*:

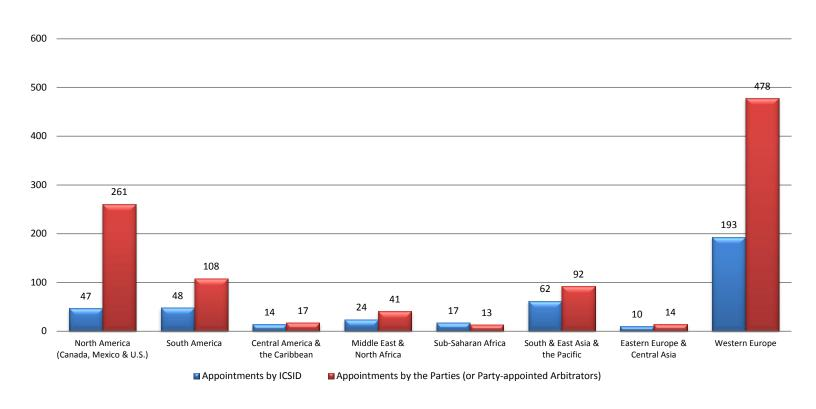


* The classification of the geographic regions above is based on the World Bank's regional system, available at

http://web.worldbank.org/WBSITE/EXTERNAL/COUNTRIES/0,,pagePK:180619~theSitePK:136917,00.html, and also includes World Bank donor countries. The chart reflects appointments made to Tribunals and *ad hoc* Committees constituted until June 30, 2013.



Chart 13: Arbitrators, Conciliators and *ad hoc* Committee Members Appointed in Cases Registered under the ICSID Convention and Additional Facility Rules – Distribution of Appointments by ICSID and by the Parties (or Party-appointed Arbitrators) by Geographic Region*:

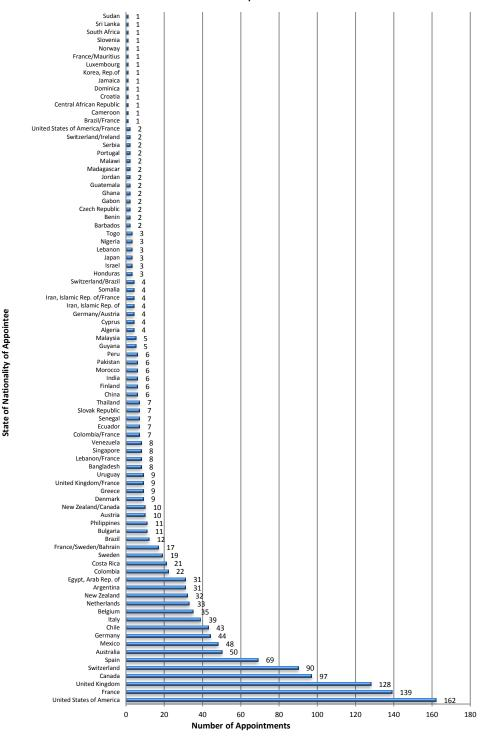


* The geographical classification is based on the World Bank's regions as set forth at

http://web.worldbank.org/WBSITE/EXTERNAL/COUNTRIES/0,,pagePK:180619~theSitePK:136917,00.html, and also includes World Bank donor countries. The chart reflects appointments made to Tribunals and *ad hoc* Committees constituted until June 30, 2013.



Chart 14: State of Nationality of Arbitrators, Conciliators and *ad hoc* Committee Members Appointed in Cases Registered under the ICSID Convention and Additional Facility Rules:



© 2013 by International Centre for Settlement of Investment Disputes. Content may be reproduced for educational use with acknowledgement.



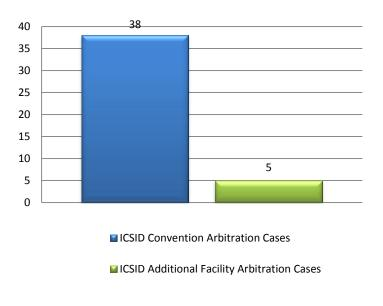
PART II

CASES REGISTERED AND ADMINISTERED BY ICSID IN FISCAL YEAR 2013 (FY2013)



1. New Cases Registered by ICSID in FY2013

Chart 1: Number of New Cases Registered under the ICSID Convention and Additional Facility Rules in FY2013:



2. Non-ICSID Cases Administered by the ICSID Secretariat in FY2013

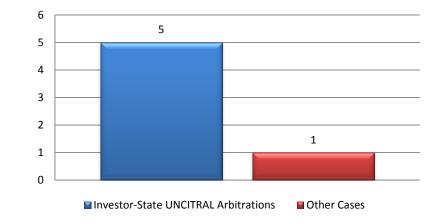
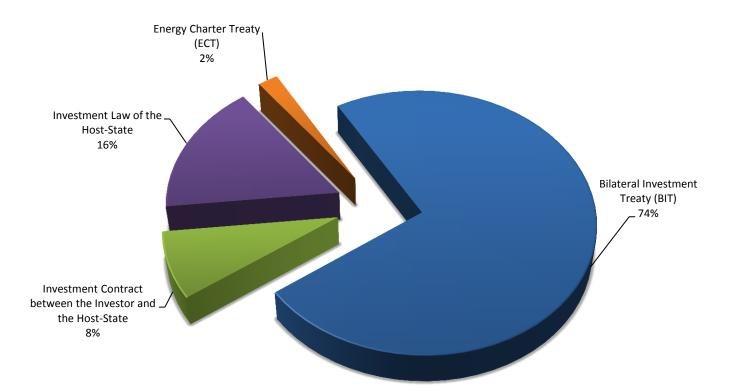


Chart 2: Number of Non-ICSID Cases Administered by the ICSID Secretariat in FY2013:



3. Basis of Consent Invoked to Establish ICSID Jurisdiction in New Cases Registered in FY2013

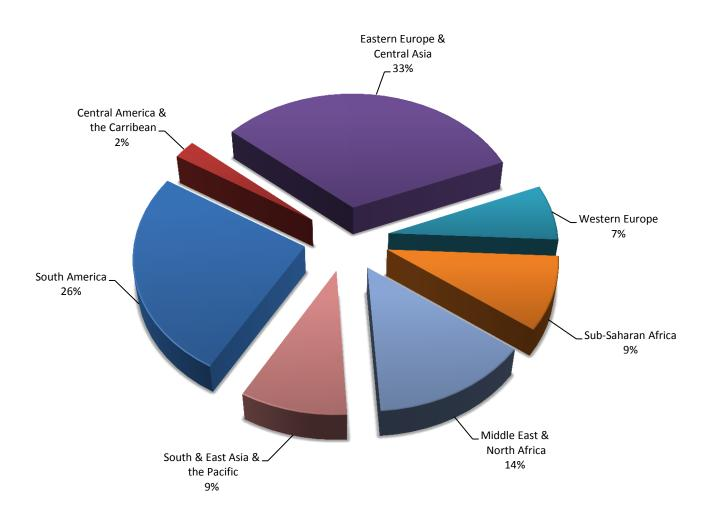
Chart 3: Basis of Consent Invoked to Establish ICSID Jurisdiction in New Cases Registered in FY2013 under the ICSID Convention and Additional Facility Rules:





4. Geographic Distribution of New ICSID Cases Registered in FY2013, by State Party Involved

Chart 4: Geographic Distribution of New Cases Registered in FY2013 under the ICSID Convention and Additional Facility Rules, by State Party Involved*:



* The classification of the geographic regions above is based on the World Bank's regional system, available at http://web.worldbank.org/WBSITE/EXTERNAL/COUNTRIES/0,,pagePK:180619~theSitePK:136917,00.html, and also includes World Bank donor countries.



Chart 5: Geographic Distribution of New Cases Registered in FY2013 under the ICSID Convention and Additional Facility Rules, by State Party Involved – Further Details*:

Eastern Europe & Central Asia	South America	Sub-Saharan Africa	Middle East & North Africa	South & East Asia & the Pacific	North America (Canada, Mexico, U.S.)	Central America & the Caribbean	Western Europe
		Uganda, 1	Tunisia, 1	Pakistan, 1		Costa Rica, 1	Spain, 1
Uzbekistan, 3		South Sudan, 1		Lao PDR, 1			Greece, 1
		Guinea, 1	Egypt, 3	Korea, 1			Belgium, 1
Slovenia, 1		Burundi, 1		Indonesia, 1			
Romania, 1	Venezuela, 9						
Montenegro, 1			Algeria, 2				
Macedonia, 1							
Latvia, 1							
Kyrgyz Republic, 1							
Kazakhstan, 1	Peru, 1 ³						
Georgia, 1	Argentina, 1						
		1					
Bulgaria, 1 Croatia, 2							

* The classification of the geographic regions above is based on the World Bank's regional system, available at

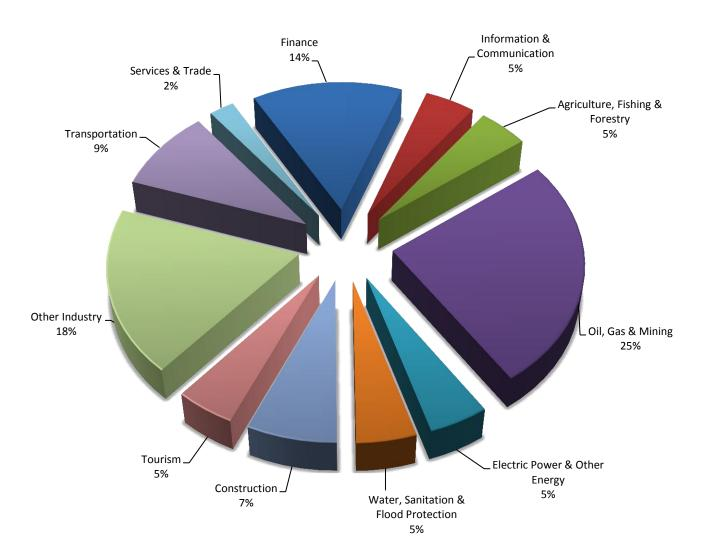
http://web.worldbank.org/WBSITE/EXTERNAL/COUNTRIES/0,,pagePK:180619~theSitePK:136917,00.html, and also includes World Bank donor countries.

³ Case involves a state agency.



5. Distribution of New ICSID Cases Registered in FY2013, by Economic Sector

Chart 6: Distribution of New Cases Registered in FY2013 under the ICSID Convention and Additional Facility Rules, by Economic Sector*:



* The sector classification is based on the World Bank's sector codes, available at http://siteresources.worldbank.org/PROJECTS/Resources/SectorCodesLists.pdf.



6. ICSID Arbitration Proceedings Concluded in FY2013 – Outcomes

Chart 7: Arbitration Proceedings under the ICSID Convention and Additional Facility Rules concluded in FY2013 – Outcomes:

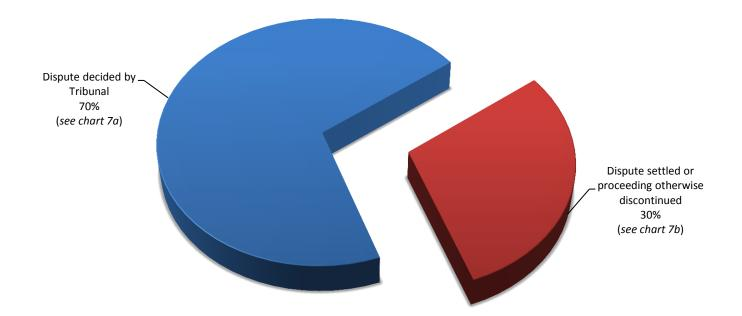




Chart 7a: Disputes Decided by Arbitral Tribunals under the ICSID Convention and Additional Facility Rules in FY2013 – Findings:

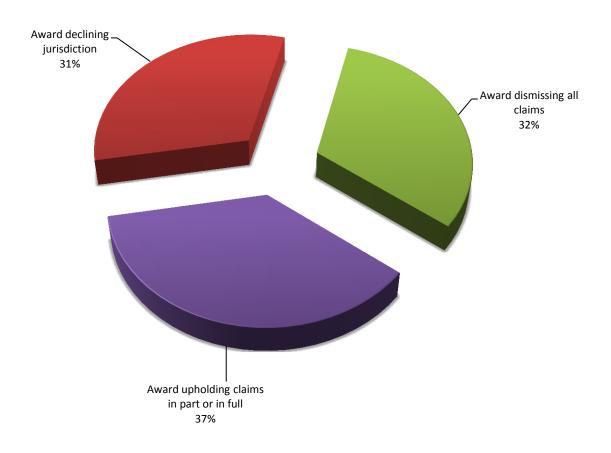
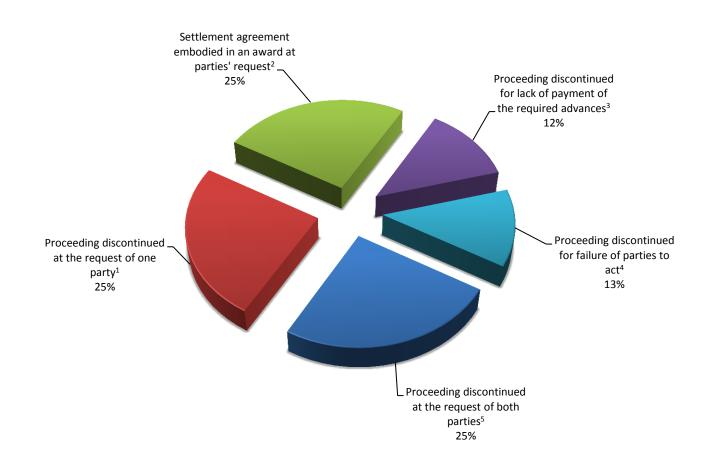




Chart 7b: Disputes Settled or Proceedings Otherwise Discontinued under the ICSID Convention and Additional Facility Rules in FY2013 – Basis:



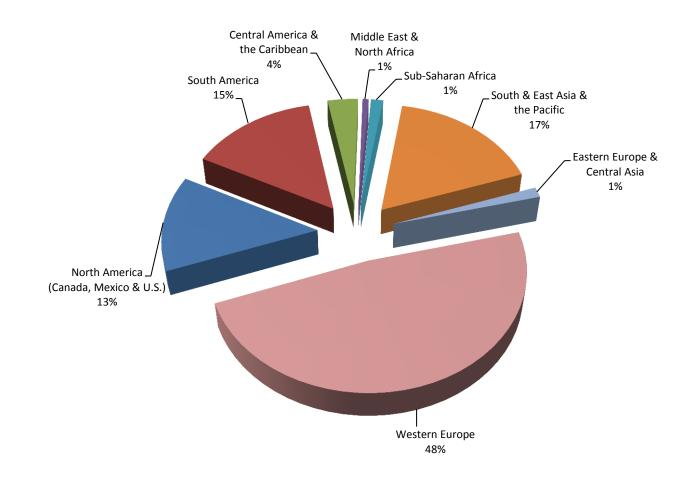
¹ ICSID Arbitration Rule 44. No case concluded to date on the basis of Arbitration (Additional Facility) Rule 50.

- ² ICSID Arbitration Rule 43(2). No case concluded to date on the basis of Arbitration (Additional Facility) Rule 49(2).
- ³ ICSID Administrative & Financial Regulation 14(3)(d).
- ⁴ ICSID Arbitration Rule 45. No case concluded to date on the basis of Arbitration (Additional Facility) Rule 51.
- ⁵ ICSID Arbitration Rule 43(1) and Arbitration (Additional Facility) Rule 49(1).



7. Arbitrators, Conciliators and *ad hoc* Committee Members Appointed in ICSID Cases in FY2013

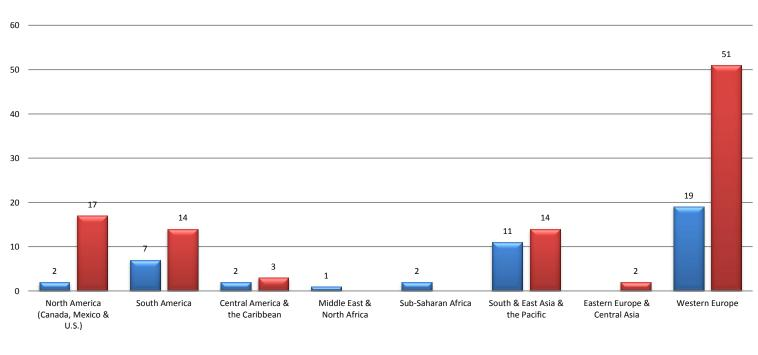
Chart 8: Arbitrators, Conciliators and *ad hoc* Committee Members Appointed in FY2013 in Cases Registered under the ICSID Convention and Additional Facility Rules – Distribution of Appointments by Geographic Region*:



* The classification of the geographic regions above is based on the World Bank's regional system, available at http://web.worldbank.org/WBSITE/EXTERNAL/COUNTRIES/0,,pagePK:180619~theSitePK:136917,00.html, and also includes World Bank donor countries. The chart reflects appointments made to Tribunals and *ad hoc* Committees constituted in FY2013.



Chart 9: Arbitrators, Conciliators and *ad hoc* Committee Members Appointed in FY2013 in Cases Registered under the ICSID Convention and Additional Facility Rules – Distribution of Appointments by ICSID and by the Parties (or Party-appointed Arbitrators) by Geographic Region*:

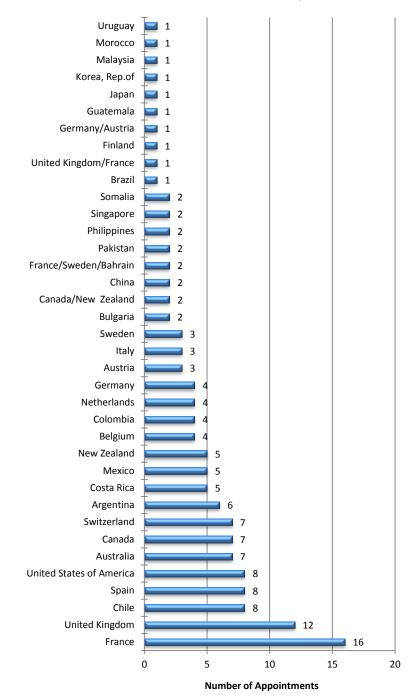


Appointments by ICSID Appointments by the Parties (or Party-appointed Arbitrators)

* The classification of the geographic regions above is based on the World Bank's regional system, available at http://web.worldbank.org/WBSITE/EXTERNAL/COUNTRIES/0,,pagePK:180619~theSitePK:136917,00.html, and also includes World Bank donor countries. The chart reflects appointments made to Tribunals and *ad hoc* Committees constituted in FY2013.



Chart 10: State of Nationality of Arbitrators, Conciliators and *ad hoc* Committee Members Appointed in FY2013 in Cases Registered under the ICSID Convention and Additional Facility Rules:



© 2013 by International Centre for Settlement of Investment Disputes. Content may be reproduced for educational use with acknowledgement.